# lets Talk Plants!

**Newsletter of the San Diego Horticultural Society** 

August 2010, Number 191

# The Asakawas' Backyard

**SEE PAGES 3 AND 6** 

URGENT VOLUNTEER NEEDS PAGE 4

GEORGE WASHINGTON CARVER PAGE 6

TREES MAKE CENTS
PAGE 7


PET-FRIENDLY GARDENING PAGE 10

CENTERFOLD PHOTOS
PAGES 12-13

SAN DIEGO HORTICULTURAL SOCIETY

On the Cover: Calandrinia spectabilis





# Introducing our NEW OMRI Listed

# NATURAL & ORGANIC FERTILIZERS FOR BEAUTIFUL BLOOMS & BOUNTIFUL CROPS

Whether you're starting a garden from scratch, sprucing up your planting beds, or mulching your favorite fruit tree—Gardner & Bloome has a natural and organic premium garden soil, mulch or fertilizer to help your garden reach its best potential. We've been dedicated to meeting the needs of gardeners for over 85 years by providing products you can trust.

Find out more about our NEW Natural & Organic Fertilizers www.KelloggGarden.com



















Available in a variety of sizes!

#### In This Issue...

- 4 Important Member Information
- 5 To Learn More...
- 5 2010 Annual SDHS College Scholarships
- 5 From the Board
- 6 The Real Dirt On... George Washington Carver
- 6 The Accomplished Asakawas
- 7 Plants That Produce
- 7 Trees, Please
- 8 Style & Whimsy in the Sustainable Garden
- 9 Welcome New Members!
- 9 Discounts for Members
- 9 What's Up At San Diego Botanic Garden?
- 10 Book Review
- 10 Community Outreach
- 12 Photos from recent events
- 14 Sharing Secrets
- 17 Thanks Volunteers and Donors!
- 19 Ocean Friendly Gardens Program
- 19 Phil Tacktill Honored
- 20 July Plant Forum
- 21 July Meeting Report

INSERTS: Cuyamaca College, MiraCosta College, Calendar/Resources/Ongoing Events

COVER IMAGE: Calandrinia spectabilis, commonly known as Rock Purslane, bears gorgeous magenta flowers on tall, wiry, 18 to 24 inch stems rising from a rosette of grey-green, succulent foliage. Although the flowers are short-lived (about 24 hours), there are several buds on each stem that open up one at a time, for a long bloom period. Plant en masse in front of borders, as focal points in a rock garden, or containers. Once established, the beautiful Calandrinia is water thrifty. Photo by Sharon Asakawa.

#### The San Diego Horticultural Society

The San Diego Horticultural Society meets the 2nd Monday of every month (except June) from 6:00pm to 9:00pm at the Surfside Race Place, Del Mar Fairgrounds, 2260 Jimmy Durante Blvd. Meetings are open and all are welcome to attend. We encourage you to join the organization to enjoy free admission to regular monthly meetings, receive the monthly newsletter and numerous other benefits. We are a 501(c)(3) non-profit organization.

#### MEETING SCHEDULE

5:00 – 6:00 Meeting room setup

6:00 – 6:45 Vendor sales, opportunity drawing ticket sales, lending library

6:45 – 8:15 Announcements, speaker, opportunity drawing

8:15 – 8:30 Break for vendor sales, lending library

8:30 – 9:00 Plant forum; vendor sales, lending library

#### MEMBERSHIP INFORMATION

To join, send your check to: San Diego Horticultural Society, Attn: Membership, P.O. Box 231869, Encinitas, CA 92023-1869. Individual/one year-\$30, two years-\$50, five years-\$120; Family/one year-\$35, two years-\$60, five years-\$140; Group or Business/one year-\$50; Students/\$16 (w/proof of enrollment); Contributing/\$90 or more; Life/\$700. For membership questions contact membership@sdhortsoc.org or Sheldon Lisker at (951) 244-3502.

#### **FUTURE MEETINGS & EVENTS IN 2010**

September 10-12 Fall Home/Garden Show

September 13 Margaret Fillius on Naturally in San Diego: Native Plants of Torrey Pines

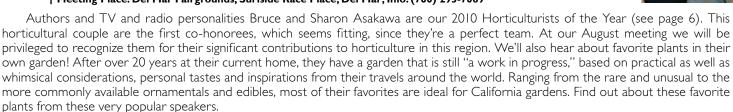
October 11 Wendy Proud on Desert Plants for San Diego

www.SanDiegoHorticulturalSociety.org

#### Next Meeting: August 9, 2010, 6:00 – 9:00 PM

#### **Topic:** SHARON & BRUCE ASAKAWA on "In the Asakawa's Backyard: Their Favorite Flowers, Trees and Edibles"

Meeting is open and everyone is welcome. Admission: Members/free, Non-Members/\$10. Parking is free. Meeting Place: Del Mar Fairgrounds, Surfside Race Place, Del Mar; Info: (760) 295-7089



Bruce Asakawa has been in the nursery business since 1950 when his parents started Presidio Garden Center, one of the premier retail nurseries on the West Coast. He received a degree in landscape architecture from Cal Poly, Pomona and developed and taught ornamental horticulture classes for the UCSD Extension Program in addition to being a landscape architect specializing in sustainable, residential and commercial landscape design. He was also instrumental in helping to establish the California Association of Nurserymen's Certified Nurserymen's program. He was appointed by Governor Pete Wilson to California's Urban Forest Advisory Council and is a certified arborist. From 1977-1990, Bruce and Sharon owned Bonita Garden Center. During the early nineties Bruce became the host of West Coast Garden Line, the precursor to the Garden Compass radio show and has been with Garden Compass since its inception.

Sharon graduated from San Diego State University with a double degree in American Foreign Policy and Political Science. After marrying Bruce, she began working at Presidio Nursery in 1963, eventually managing both florist departments at Presidio and Bonita Garden Centers. She appeared with Bruce on Over the Hedge's TV program and became co-host on the Garden Compass radio program in 2000. Sharon was the editor of Garden Compass Magazine and Garden Compass Planting Guide. Bruce and Sharon's first book, Bruce and Sharon Asakawa's California Gardener's Guide, is now in its 7th printing. With their son, Eric Asakawa, they wrote California Gardening Rhythms. Their fifth book, California Gardener's Resource, was published this year.

In 2009 Sharon and John Bagnasco began a nationally syndicated gardening show, GardenLife, on Sunday mornings from 8-10 on AM 1000 and streaming live on lifestyletalkradio.com. Sharon, Bruce and John also launched the GardenLife.com website for the latest on all

Learn more at www.GardenLife.com and on page 5. 🖋



#### The Mission of the San Diego Horticultural Society

is to promote the enjoyment, art, knowledge and public awareness of horticulture in the San Diego area, while providing the opportunity for education and research.

#### **ESTABLISHED SEPTEMBER 1994**

#### **SDHS BOARD MEMBERS**

Jim Bishop – Member at Large

Judy Bradley - First Vice President, Co-Chair-Program Committee

Mark Collins - Finance/Budget Committee

Julian Duval – San Diego Botanic Garden representative

Peter Jones - Member at Large

**Sheldon Lisker** – Co-Chair Membership Committee

Susan Morse - Co-Chair Membership Committee, Program Committee

Ida Rigby – Tour Coordinator

Susi Torre-Bueno – President, Newsletter Editor

Cathy Tylka - Treasurer, Chair-Budget & Finance Committee

Paula Verstraete – Volunteer Coordinator

Don Walker - Past President

Lucy Warren – Secretary, Liaison to H&G Shows

#### Let's Talk Plants!, the newsletter of the San Diego Horticultural Society, is published the first Monday of every month.

Editor/Advertising: Susi Torre-Bueno; (760) 295-7089; newsletter@sdhortsoc.org

Calendar: Send details by the 10th of the month before event to calendar@sdhortsoc.org.

Sponsorship Info: Susan Morse, sponsor@sdhortsoc.org

Copyright ©2010 San Diego Horticultural Society, Encinitas, CA. All rights reserved.

Not to be reproduced by any means for any purpose without prior written permission.

ISSN: 1544-7472

#### **BECOME A SPONSOR!**

#### Do you own a garden-related business?

SDHS sponsorships have high recognition and valuable benefits, including a link to your website, discounts on memberships for your employees, and free admission to SDHS events. This is a wonderful way to show your support for the SDHS. Sponsors help pay for our monthly meetings, annual college scholarships, and other important programs. Sponsorships start at just \$100/year; contact Susan Morse at sponsor@ sdhortsoc.org.

Sponsors are listed on page 9; those with ads in the newsletter have the words **SDHS Sponsor** above their ads.

We thank them for their extra support! 

#### **Important Member** Information

#### **THREE Most Urgent Needs:**

Please call Susi Torre-Bueno ASAP at (760) 295-7089 and let's talk!

#### 1- AUDIO/VIDEO OPERATOR

We need a volunteer 90 MINUTES A MONTH to run the projector at meetings, act as backup for the volunteer who videotapes our speakers, and check the microphone setup. You needn't attend every meeting.

#### 2- PUBLIC RELATIONS COORDINATOR

Spend about TWO or THREE HOURS PER MONTH working with other volunteers to get the word out about our events.

#### 3- EVENTS & OUTREACH COMMITTEE

Share your passion for plants! We are seeking a committee chair and also volunteers to help plan and participate in exciting events. Help us promote horticulture and the society at the San Diego County Fair, Spring Home/Garden Show, and elsewhere. There are rewarding opportunities for gardeners of all skills and interest levels.

#### MEMBERSHIP COMMITTEE

Express your outgoing nature, or overcome your shyness, by meeting new people in a very friendly setting! Volunteer about ONE to THREE HOURS A MONTH as a greeter at meetings, visit nurseries and provide membership brochures for their customers, or help with community outreach programs. Please contact Susan Morse at (760) 599-0550.

#### TOUR COMMITTEE

Would you enjoy previewing gardens for tours? Do you have ideas for one day or weekend excursions? Would you like to participate in selecting cities for our longer tours? Do you have designer skills to help us with announcements, posters or maps? If so, the Tour Committee is for you. Please contact Ida Rigby at califsalvia@gmail.com or 858-748-9189.

#### PROGRAM COMMITTEE

The Program Committee is looking for members to help with a variety of interesting activities involved in recruiting and organizing our monthly speakers. The committee meets approximately three times a year. Please contact Judy Bradley at (619) 792-6715.

#### **VOLUNTEER COMMITTEE**

Outgoing and love to meet new folks? How about helping for an hour once a month with the meeting room check-in? Help also needed with the annual Volunteer Appreciation Party and other activities. Please contact Paula Verstraete at pverstraete@cpsandiego.com. 🥍

# SDHS SPONSOR



#### SAN DIEGO'S LARGEST WHOLESALE NURSERY OPEN TO THE PUBLIC

Over 500 Acres of Plants & Landscaping Materials from Saplings to Specimens



#### **Best Quality Soils**

Bagged for convenience or in bulk for pick up; delivery available

- Amended Top Soil
- Planter MixSand
- ◆ 3/4" Gravel • Fill Dirt
- Medium Fir Bark
- Fine & Coarse Ground Cover Mulch
- Decomposed Granite

See our web site www.evergreennursery.com





RANCHO BERNARDO 12460 Highland Valley Rd. (858) 485-7867

13650 Carmel Valley Rd. **(858) 481-0622** 



(760) 754-0340

#### Spring/Summer Hours

Monday-Thursday..7:30am-5:00pm Friday-Saturday.....7:30am-6:00pm Sunday......9:00am-5:00pm

#### To Learn More...

#### CALIFORNIA GARDENING RHYTHMS

By Ava Torre-Bueno

Bruce and Sharon Asakawa, this month's speakers, have some great looking books about gardening here in California.

Their most recent book is California Gardener's Resource: All You Need to Know to Plan, Plant, & Maintain a California Garden

http://www.gardenbookstore.net/gardening-books/472/Green-Gardeners-Guide/9781591864622

Their previous book, California Gardening Rhythms, is now out of print but available from Amazon for very little; I just put it on my wish-list:

http://www.amazon.com/California-Gardening-Rhythms-Bruce-Asakawa/ dp/1591860849

The concept of gardening in rhythm with nature makes so much sense it seems weird to even be thinking about it. But we have gotten so out of touch with natural rhythms that we need to re-learn things our hunter-gatherer and early farmer ancestors knew from watching the world around them (instead of TV and FaceBook).

For example, we have something so valuable to offer our compost bins, but we're too civilized to even think to add it!

http://www.youtube.com/watch?v=rbHCqFIXLYk&feature=related

Just slowing down in the garden can bring us both pleasure and new information. Felder Rushing, who has been a guest speaker in the past, suggests how: http://www.felderrushing.net/SlowGardeningTips.htm

And slowing down our eating can remind us of the rhythms of seasonal foods in our area. Here are local organizations that encourage eating in rhythm with nature: http://www.slowfoodsandiego.org/

http://www.ediblecommunities.com/sandiego/

http://www.cropswapper.com/

Member Ava Torre-Bueno is a psychotherapist in private practice and the organizer of Gardeners 4 Peace. This group of volunteers is helping to create a peaceful, organic, permaculture garden at the San Diego Friends Center. To learn more contact Ava at gardeners4peace@hotmail.com and visit http://www.sandiegofriendscenter.org/ volunteers.htm. 💐

#### 2010 Annual SDHS College **Scholarships: Our Work Continues**

By Al Myrick

For many years we have awarded \$1000 scholarships and I-year SDHS memberships to students majoring in ornamental horticulture and related fields at our three local two-year colleges. These folks represent the future of horticulture and we take pride in continuing to help fund their core education, especially in light of their greater need for outside assistance in these difficult times.

The Fred B. Meyer Memorial Scholarship is awarded at MiraCosta College; the award given to the Cuyamaca College student is called The Don and Dorothy Walker Scholarship; and that for Southwestern College is the SDHS Scholarship. Each of the three colleges select an outstanding student whom they feel would most benefit from this financial award.

This year, the scholarship for MiraCosta College was awarded to Kimberly Alexander, who is in the Landscape Architecture Program. She grew up in a family, including her grandmother, which inspired her deeply to love and appreciate all types of flora. With the help from our award, she intends ultimately to, "become an ecologically minded, landscape designer... creating sustainable gardens in lowincome urban settings as well as landscapes that encourage wildlife refuge."

The winner from Southwestern College was Fernando Bedolla. Fernando is in his fourth semester, and is working towards an Associate in Science degree

Continued on page 16

#### From The Board

By Susi Torre-Bueno

#### WHAT SHOULD WE CANCEL?

Have YOU volunteered in the past six months? If you read this newsletter, attend meetings, or go on our garden tours, it is ALL thanks to volunteers... and we need volunteers now more than ever.

Frankly, I am discouraged to see so few of our members actively participating to make our events and activities possible, because it means that our volunteers (including me!) have to work longer hours, and that's just not fair.

Your responses to the volunteer needs on page 4 have been disappointingly few, and we may need to decide what activities to eliminate. As an allvolunteer organization we can't continue to provide all the member benefits you enjoy without enough help. If you reap the rewards then you need to step up and do your share: we have opportunities for every level of skill, time and interest.

If you haven't volunteered in the past six months, please take a minute to look at page 4 and then contact us to say what you can do to help keep SDHS the vibrant organization it has been for 16 years. Not all needs are listed, so phone me at (760) 295-7089 and let's talk about what you'd like to do.

#### SUPPORT OUR SPONSORS. Advertisers and Donors

The good folks listed as Sponsor Members on page 9 make it possible for the SDHS to do more than we could with regular dues alone. Their extra financial assistance helps stretch our budget. Let them know you appreciate their contributions by mentioning it when you do business with them. Links to all sponsors are at www.SanDiegoHorticulturalSociety.org.

All our advertisers are members, and many of them offer discounts, too! When you call or visit please tell them where you saw their ad: it will encourage them to continue the ad, and the ads help pay our printing costs. Also, tell your friends about these businesses they will want to patronize.

On page 17 we list the generous donors for our Volunteer Appreciation Party. Please thank them for their support when you patronize these fine businesses, too!

#### **HORTICULTURISTS** OF THE YEAR

In January we announced that our 2010 Horticulturist of the Year honor goes to Bruce and Sharon Asakawa, our first co-honorees, for their significant contributions to local horticulture. They are accomplished radio hosts, speakers and authors, and have shared their gardening expertise for decades. The award will be presented at our August 9 meeting; please come to share the fun. We'll have refreshments to make the evening even more special, and it is also our 16th birthday. Read more about the Asakawas on pages 3 and 6. Congratulations, Bruce and Sharon! 🧷

#### The Real Dirt On...

#### **GEORGE WASHINGTON CARVER**

By Joan Herskowitz



George Washington Carver (1864-1943) was a celebrated botanist, agricultural chemist, educator, and inventor. He devoted himself to research projects that improved southern agriculture, which at that time was dependent on a monoculture of cotton. The cotton crop was severely damaged by the boll weevil in the early 1900's, and was also responsible for nutrient depletion of southern soils. Carver promoted alternative crops,

particularly peanuts, soybeans, and sweet potatoes, to provide food and a livelihood for poor farmers and to replenish the soil. He developed a series of marketable products from these crops to increase their value as food and other products.

Carver was born in 1864 in Diamond Grove, Missouri to parents who were slaves, around the time slavery was abolished in Missouri. When George became an orphan, he was left in the custody of his former slave owner, Moses Carver, who encouraged him to attend the Lincoln School for African-American children nine miles from his home. As there was no high school for these children in the area, Carver relocated to Kansas to attend high school. Upon graduation, for a period of five years he homesteaded a 17-acre land claim in Kansas.

In 1888, to further his education, he moved to Iowa and enrolled in Simpson College to study art and piano. His art teacher recognized his talent for painting flowers and plants, and convinced him to transfer to Iowa State Agricultural College to study botany. He subsequently attended the state college and, after graduation, stayed on to obtain a master's degree in plant pathology and mycology. In 1896, Carver was invited to head the Agriculture Department at the Tuskegee Institute (later Tuskegee University) by its founder, Booker T. Washington.

Carver remained at Tuskegee for 47 years, teaching former slaves farming techniques for sustainable agriculture and self-sufficiency. He wrote practical bulletins on farm practices and designed a mobile school and laboratory that brought agricultural extension education directly to farmers. He developed a crop rotation method that alternated nitrate-producing legumes such as peanuts and peas with cotton. While many of the peanuts were used to feed livestock, large surpluses developed. This lead Carver to set up a laboratory at the University where he developed 325 different uses for peanuts, from cooking oil to printers ink, including cosmetics, dyes, paints, milk, cheese, soap, and plastics.

He was an inveterate inventor and went on to research the manufacture of synthetic marbles from wood shavings, rope from cornstalk fibers, and veneers from the palmetto root. George Washington Carver was a pioneer in his field, but also through the fame of his achievements and talents, he overcame the stereotype of that time that black people were intellectually inferior. Carver received many honors, and, upon his death in 1943 at the age of 79, he left his life savings to the George Washington Carver Foundation to continue his work in agricultural research.

Member Joan Herskowitz worked as a Biologist for many years, including time spent on staff at the County of San Diego Department of Planning and Land Use. Now retired, she is a docent at the San Elijo Lagoon and at San Diego Botanic Garden.

# The Accomplished Asakawas

By Susan Morse

In the January, July and now the August 2010 issues of *Let's Talk Plants*, Susi Torre-Bueno has written about many of the things that Bruce and Sharon Asakawa have accomplished over years, as related to horticulture. What I want a shine a light on are the personal ways in which the Asakawas have touched many of our lives and have added a compass to navigate around in our gardens.

For years, many loyal radio listeners have become Asakawa "groupies," following them around the county, state – some have even traveled abroad with them. We have been introduced and exposed to plants that have not yet been seen by the public. We had some behind the scenes tours that were not even open to the public, such as the Jackson and Perkins Research Center in Somis, CA. We learned to pronounce and understand the benefits of words like mycorrhiza fungi, indole-3-butyric acid, and delaminine. We'd flock to garden centers, garden conferences, social club meetings and sign up for private dinners to be in the presence of the Asakawas, as it was not only educational but FUN!

Listening to Bruce and Sharon is like walking through a Zen garden. The listener is lulled by the beauty and warmth of nature while being calmed and stimulated at the same time. On bus trips to various distant locations, we not only had nutritious snacks, but garden-oriented films on DVD from the British TV series *Rosemary and Thyme*, about two horticulturalists who went around England solving murders.

In their publications, *Garden Compass* and now *GardenLife*, Bruce and Sharon have shared photos from their garden not only of visual beauty but also a peek into the working part of the garden that produces food for their table. Sharon frequently shares how to make a variety of delicious things from her personal recipe box. She has recently included a recipe she learned from her beloved Grandma Tokita. Sharon credits Grandma Tokita for stimulating her interest in bringing many things from the garden to the dinner table. At our August 9 meeting, when we honor Bruce and Sharon as the Horticulturists of the Year, Sharon will share some of the photographs from their garden. I can't wait!

The Asakawas have been providing a compass to help us navigate in our gardens, sharing some tools of their success, and helping us create our own individual garden signature of essence. Speaking of success, in a recent *GardenLife* electronic newsletter, Sharon shared a photo from their garden where she is standing next to a Costata Romanesco squash. She is dwarfed by the leaves that are three feet across. The array of garden grown vegetables on the same page makes me want to jump right into the picture and dig in.

In the July newsletter I had highly recommended signing up for the weekly e-mail from <code>GardenLife</code>. It comes to your Inbox every Friday. To subscribe to the <code>GardenLife</code> newsletter, go to www. gardenlife.com. On the top of the page, to the far right, click on the area that says, "SIGN UP FOR OUR NEWSLETTER." <code>GardenLife</code> does NOT sell e-mail addresses.

I hope to see you on August 9 when we honor the Asakawas for their lifetime endeavor to bring horticulture to our lives.

Susan Morse is a board member of SDHS and our Membership Co-Chair. Her garden in Vista includes a tall cactus sporting over a dozen pairs of sunglasses, a fish pond, and an eclectic mix of subtropical and drought-tolerant plants.

#### **Plants that Produce**

#### SOILS FOR POTS AND RAISED BEDS

By Richard Frost

Plants feed primarily on minerals and expect minerals and rocks in the soil. Compost has a very low percentage of minerals by weight or volume. Further, most of the plants we grow in our gardens do not naturally occur in media of pure compost, so filling a raised bed with only compost is not an ideal way to garden. Here is the basic soil mix I recommend for container gardening and raised beds:

QuantitySubstance2 partsFine-grained Composted Greens2 partsSphagnum Peat MossI partHorticultural SandI partPerlite #3½ partWorm Castings

A few exceptions: for succulents and plants from sandy soils use 2 parts horticultural sand and only 1 part peat moss. If you are making soil for rooting cuttings, then eliminate the worm castings and use equal parts of the others. For long-term plantings (such as perennials or boxed trees), substitute Coir for the peat moss and substitute 3/16" to 1/4" Scoria or Rock Pumice (not lightweight pumice) for Perlite. These materials are much more resilient over the long-term.

If you want to make this mix on your own, then below are some more details about the ingredients and where to obtain them in the San Diego area. Agri-Service Inc. (El Corazon Compost Facility) in Oceanside (see ad on page 16) is gearing up to manufacture it in bulk for yours truly, so check with them for availability later this year.

**Fine-grained Composted Greens:** Compost from greens provides textures that are beneficial to plant roots and a home for many organisms that are symbiotic with plants. The best composted greens I've ever encountered are from the El Corazon Greenery Facility in Oceanside. It is fine-grained, well composted, and OMRIcertified. It is free to Oceanside city residents and only a \$1 per trash barrel to everyone else.

**Sphagnum Peat Moss:** This peat moss comes from Canada and has none of the environmental issues associated with mosses harvested elsewhere. It is acidic in a way that is good for most plants, and has water retention properties to complement the other ingredients of the soil. You can obtain it inexpensively in compressed 3.8 cu. ft. bags from Crop Production Services in San Marcos.

**Coir**: Coir is compressed coconut fiber. Structurally it lasts much longer than peat and is a good choice for long-term plantings. It is also pH neutral, so check the soil pH after transplanting and feeding to see if an adjustment is needed.

**Horticultural Sand**: Horticultural sand consists of the "fines" that pass through all the screens in the process of crushing granite gravels, including the final 3/16<sup>th</sup> inch slits. It contains pieces that are from about 1/8<sup>th</sup> inch in diameter all the way down to rock dust. Here in San Diego County it is available from AI-Soils.

**Perlite #3**: Perlite is made from a mineral sand by heating it into foam. It provides both porosity and moisture retention in the form of humid air pockets. The largest size (#3) is appropriate for containers and raised beds for vegetables, herbs, and annuals in general. The least expensive source in the nation is right here in Escondido: Aztec Perlite Company.

**Worm Castings**: More accurately called worm poop – but a less agreeable name for some. It contains a plethora of beneficial organisms including worm eggs and mycorrhizae. The highest quality worm castings in San Diego County are available from Julie Harski (julieharski@aol.com) at local farmers' markets.

SDHS member Richard Frost is a certified edible gardening nut. For copies of past articles and more information, please see www. PlantsThatProduce.com. \*\*

#### **Trees, Please**

#### TREES MAKE CENTS

By Robin Rivet

Summertime; and the livin' is easy...or maybe not. Are you concerned the value of your home has plummeted? Maybe the entire neighborhood is losing value. Isn't there ANYTHING you can do? I just might have a solution.

It's Sunday morning and grabbing some coffee, I frantically head out in the direction of a noisy buzz saw. Weekends I try to take walks, but wish the cause were not urgent. As I approach an unknown neighbor, I quickly size up the situation. Indeed, the friendly fellow explains that his mature Deodar Cedar just has to go. "Go, why," I ask? Typical for these conversations, I hear the usual mantra. "It's been buckling the driveway," he says quite self-assuredly. I ask if his truck parked in the driveway has had a tune-up lately, or if he changes the oil. Quizzically, he answers, "Yes," and I can tell he is wondering why that is relevant, or frankly any of my business. "When you purchased that vehicle," I continued, "you assumed the responsibility to fuel and tune it up, even though its' overall value goes down every day, right? When you purchase a tree, why give it less respect?"

A tree is an inexpensive investment, whose value significantly appreciates over time. In fact, I casually mention that his tree is likely worth considerably more than his truck, and is in fact, irreplaceable. I suggest that without that large front yard tree, his house could lose up to 15% of its market value immediately. Unlike a car, whose value plummets upon exiting a showroom; in time, a tree's value eventually soars. Meanwhile, the cost to repair a driveway, perhaps once every decade, is small compared to the loss of a mature tree. I make my point and head up the street. The chain saw noise ceases, and I pray yet another victim of benevolent but misguided economics prevails. The reasoning is simple. You can only buy small-sized trees in containers. Healthy, larger trees cannot be purchased for any price, and generally the rarer an item, the steeper the appraisal.

Now back to my original premise. Suppose you have a bare lot or deformed trees: a topped Eucalyptus, (gasp!) maybe a Mulberry repeatedly headed back, or just a volunteer Brazilian Pepper clump. In most cases, damaged trees lack value. However, in a short time span, you can turn this around. First, extract any troublemakers. Tree

Continued on page 16



#### Gardening Under Mediterranean Skies VIII: Style & Whimsy in the Sustainable Garden Register ASAP

September 23 - 26, 2010, Pasadena, California

Co-sponsored by L. A. County Arboretum & Botanic Garden, APLD Greater L A District, Mediterranean Garden Society

Complete details & brochure: www.PacificHorticulture.org/education-events

The Style & Whimsy in the Sustainable Garden symposium will be held in the fascinating Pasadena area on September 23 - 26, 2010. There is always room for fun and charm and joy in the garden, and this symposium will be focused on the lighthearted side of gardening in harmony with our climate. We'd love you to join us for one, two or all three days of lectures and bus tours. A fourth day with optional workshops and garden tours will give you a running start.

Nine engaging speakers will show you how to increase the fun and style in your garden. Bus tours to nine exceptional private gardens will demonstrate how personal and artistic a garden can be without necessarily breaking the bank and while following sustainable garden practices. Yes – it can be done, and we'll show you how!

#### Thursday, Sept. 23 - Optional Events

• Two day-long bus tours:

Architecture & Gardens tour includes the

Bus Tours nearly full **Register ASAP** Gamble House, 4 private homes and gardens.

Native Gardens & Art tour goes to the Sam & Alfreda Maloof Foundation for Arts & Crafts, Rancho Santa Ana Botanic Garden, 3 private gardens with California native plants.

- FREE tour of Arlington Garden in Pasadena.
- Three workshops (Hypertufa Container Making, Nitty-Gritty of Sustainable Garden Design, Advanced Broken Concrete Techniques).
- FREE Roundtable Panel Discussion on The Science Behind a Sustainable Plant Palette.

#### Friday, Sept. 24 - Speakers

- Debra Prinzing on Renew, Refresh, Repurpose: High Concept Design Meets Sustainability
- Keeyla Meadows on Sustaining Spirit with Color and Whimsy
- Patrick Anderson on Succulent Gardens: Plants as Art and Architecture

#### Saturday, Sept. 25 - Speakers

- Steve Brigham on Sustainable Wildlife Gardening: Attracting Birds & Butterflies to Your Garden & Keeping Them There
- Anthony Exter on The Modern Garden: Urban Stress Relief and Emotional Sustainability
- Jeffrey Bale on Beautiful Stonework for a Sustainable Garden



#### Sunday, Sept. 26 -**Speakers**

- Steve Gerischer on Losing the Lawn
- Richie Steffen on Inspiration in a Responsible Garden
- Marcia Donohue and Brandon Tyson on Dreamscaping

#### The Gardens (3 on tour each afternoon)

& One artists' garden, the centerfold story in the April 2010 issue of Pacific Horticulture, features an extensive native plant palette, plus art evoking agriculture and urban development, edible & ornamental plants, & sustainable elements including rainwater harvesting. [Saturday & Sunday]

**Half Sold Out** 

- & A city garden whose stylish front garden of colorful succulents in mass plantings makes the most of a sloping yard, with a back garden that is home to more succulents and low-water plants, shaded sitting areas, a small veggie garden and outdoor pizza oven! [Friday & Saturday]
- & A secluded garden by award-winning garden designer Mayita Dinos has a grotto, whimsical sculptures, raised beds of succulents, and a striking water feature. Many materials were repurposed and recycled. [Friday & Saturday]
- Rative and water-thrifty grasses are the striking feature of a "dog" friendly" hilltop garden designed by John Greenlee, with modern art complimented by thoughtful plant choices and walls of broken concrete. [Friday & Sunday]
- & Shown on the cover of the September 2009 Garden Design magazine (and winner of their Green Award), a garden by landscape architect Anthony Exter sets off its mid-century modern home with stylish plantings in what was formerly wasted space. [Friday & Saturday]
- & Art in a succulent front garden by landscape designer Steve Gerischer includes a horse and cacti sculptures, plus an intriguing standing rock water feature. The back garden features an 8-foot tall blue angel. [Friday & Sunday]
- & High water bills prompted the owner of this exceptional garden to replace a lawn with a water-thrifty landscape of decomposed granite paths around voluptuously curving beds of low-water perennials and shrubs. [Friday & Sunday]
- Two passionate artists created an amphitheater on a steep lot, with grass-covered broken concrete terraces, many recycled materials, a vast array of succulents and low-water plants, and lots of garden art. [Saturday & Sunday]
- & Designed by Christopher Mercier and Ania Lejman, the homeowners love the very low-maintenance and casual charm of their garden, which features island beds of natives, shaded sitting areas, great privacy, a subtle water feature, kitchen garden, and an outdoor shower. [Saturday & Sunday]

#### **SYMPOSIUM FEES:**

\$135 - \$159 per day; \$35 discount for attending all 3 days Thursday bus tours: \$150; workshops: \$30 Discounts available for students and people under 35

For details & registration send e-mail to: symposium@PacificHorticulture.org or call Susi Torre-Bueno at (760) 295-2173



We now have over 1300 members! Hope to see all of you at upcoming meetings. We encourage you to become active participants and share in the fun; to volunteer see page 4. A warm hello to the following folks who have joined recently:

Janet Ahrens Cheryl Lindberg Sondra Boddy Kathryn Lively & John Amsterdam Ellen Brown Jeanne Meadow Barry Campbell Cat & Day Melvin Lesley Carlson Eva Raines Steve Deal Anne Saxe Gail Evra Barbara Seymour **Expert Aquaponics** Arleen Simbro Craig Green & Betty Ristau loe Smith Gary Hansen Colleen Stein Jerome Hymes Lorrie Webb Kathleene Jablonski Ann-Marie Weller Joan Jacobs Patricia White Julia Kinney Carrie Ziemak Jerrie Larsen

#### **NEW ADVERTISERS:**

**Expert Aquaponics (PAGE 17)** 

G3, the Green Gardens Group (PAGE 21)

#### **HORT BUCKS ARE GREAT!**

Kudos to the members below who brought in new members and therefore received Hort Bucks worth \$5 towards raffle tickets, name-tags, Plant Forum CDs or dues. To get **your** Hort Bucks just ask your friends to give your name when they join. The number after the person's name indicates how many members they recruited in 2010:

Kimberly Alexander (I) Cheryl Hedgpeth (I) Bill Nugent (I) Ken Blackford (I) Lorie Johansen (I) Susan Oddo (I) Debbie Boston (I) Tami Joplin (1) Diane Scharar (2) Pat Crowl (I) Jan Spooner (I) Patti Keves (3) Susi Torre-Bueno (2) Linda Fiske (1) Susan Marchetti (1) Connie Forest (2) Susan Morse (I) CathyTylka (1)

#### **Discounts For Members**

Pick up a Grangetto's Preferred Customer Savings Card at any Grangetto's location (see ad page 23). Get a 15% discount at Briggs Tree Co. & Wholesale Nursery in Vista (tell them to look up the "San Diego Hort Society Member" account).

Show your membership card and take 10% off any non-sale item at Mission Hills Nursery and Moose Creek Nursery.

Take 10% off membership fees at San Diego Botanic Sue & Charles Fouquette Garden (formerly Quail Botanical Gardens).

SEE THESE ADS FOR MORE DISCOUNTS:

Aristocrat Landscape, Barrels & Branches, Botanical Partners, Buena Creek Gardens, Cedros Gardens, Courtyard Pottery, IGS, Pacific Horticulture, The Plant Man and Solana Succulents.

#### SPONSOR MEMBERS

(names in bold have ads)

Agri Service, Inc. Anderson's La Costa Nursery

Aristocrat Landscape, Installation & Maintenance

**ArtPlantae** 

**Barrels & Branches Botanical Partners** 

**Briggs Tree Company Buena Creek Gardens** 

California Mycorrhiza

Cedros Gardens Coastal Sage **Gardening** 

Columbine Landscape

Courtyard Pottery Cuyamaca College

www.EasyToGrowBulbs.com EuroAmerican **Propagators** 

**Evergreen Nursery** Forget-Me-Not

Landscape Design Glorious Gardens Landscape

Grangetto's Farm & **Garden Supply** 

Green Thumb Nursery

**Healing Time Books** Innovative Growing Solutions

#### Kellogg Garden **Products**

Legoland California Mary's Good Snails **Multiflora Enterprises** 

Nature Designs Landscaping

Pardee Tree Nursery Plantopia, Inc.

#### **Precision Irrigation** Team

ProFlowers Red Worm Fertilizing Products Reegan Ray Renee's Garden SECO Landscapes

#### Solana Succulents

St. Madeleine Sophie's Center

Sterling Tours

#### **Sunshine Gardens** www.TheMulch.com

The Yard Fairy Tree of Life Nursery

Walter Andersen Nursery Weidners' Gardens Pat Welsh

Westward Expos

#### LIFE MEMBERS

\*Horticulturist of the Year

Chuck Ades\* (2008) Walter Andersen\* (2002)

Norm Applebaum &

Barbara Roper

Bruce & Sharon Asakawa\*

(2010)

Gladys T. Baird

Debra Lee Baldwin

Steve Brigham\* (2009) Wayne Carlson

Laurie Connable

Julian & Leslie Duval Edgar Engert\* (2000)

Jim Farley

Penelope Hlavac Debbie & Richard Johnson

Lois Kline Vince Lazaneo\* (2004)

Jane Minshall\* (2006) Bill Nelson\* (2007)

Tina & Andy Rathbone

Peggy Ruzich Susi & Jose Torre-Bueno

Don Walker\* (2005) &

Dorothy Walker

Betty Wheeler

Lucy Warren Evelyn Weidner\* (2001)

Pat Welsh\* (2003)

#### CONTRIBUTING **MEMBERS**

Alta Vista Gardens Philip Tacktill & Janet Wanerka René van Rems Village Garden Club of La Jolla

#### New E-Mail? New Street Address?

Please send all changes (so you will continue to receive the newsletter and important notices) to membership@sdhortsoc.org or SDHS, Attn: Membership, PO Box 231869, Encinitas, CA 92023-1869.

We NEVER share your e-mail or address with anyone!

#### What's Up at San Diego Botanic Garden?

#### GARDEN EXPRESSIONS AT THE SAN DIEGO **BOTANIC GARDEN**

Plastic flamingos aside, a creatively placed object d'art can really make a garden shine. Showcasing art and gardens, Garden Expressions is an event featuring select regional artists demonstrating their skills and selling their artwork amidst plants, music, and delicious food. Held on August 21 and 22, it also marks the official opening of Sculpture in the Garden, an annual art exhibition at the San Diego Botanic Garden.

To help us celebrate this magical time, we have invited Tom Woodham, senior editor of Veranda magazine. Tom will entertain us both days at I pm. On Saturday, he will address "Decorative Elements in the Garden," an entertaining and informative look at objects in garden settings with emphasis on how and where, and speculation as to why, they are placed. Images of good examples will be dissected for quality of materials, appropriateness, and adherence to the principles of good design. How one tends and populates one's garden reflects how one tends and populates one's mind. On Sunday, he will present "Entertaining—Veranda Style," a lively, informative look at entertaining, featuring resplendent table settings from the pages of Veranda magazine and tips, historical and hysterical, for successful, non-stressful, sensational soirees.

Tom is world renown in garden design. His own garden at Faircottage-on-the-Hill, his Atlanta home, was on the cover of Veranda magazine and in the book Gardens of Georgia. He has appeared on television and entertains and informs audiences across the US and Canada in a diversity of venues, from museums and design centers, to antiques shows and symposia. He has been a principal designer and lecturer for "Bouquets to Art" at the Palace of Fine Arts Museum in San Francisco.

Some of the artists who will be participating include Helen Shafer Garcia, Rick Hartner, Cathy Carey, Bobbi Hirschkoff, Rodney McCoubrey, Tom Biggart, Toni Williams, Marna Schindler, and more. To see a complete list with descriptions and links to the artists' websites, please visit www. SDBGarden.org/expressions.htm. 39

#### **Garden Expressions**

August 21 and 22, 9 am - 5 pm

Event is free with admission to the Garden.


San Diego Botanic Garden 230 Quail Gardens Drive, Encinitas, CA 92024 www.SDBGarden.org

#### **Book Review**

#### HOW TO GET STARTED IN SOUTHWEST GARDENING

By Janice Busco with Rob Proctor

Reviewed by Caroline McCullagh



"Mom, my tomato plant's dying!"

My daughter's plaintive statement echoed in my mind as my hand hovered over How to Get Started in Southwest Gardening. It was on the remainder table at Borders right next to the 2000 edition of the Sunset Western Garden Book. I bought both.

It wasn't until I read the back cover later that I saw the words, "Arizona, Southern

Utah, Nevada, New Mexico, Southwestern Colorado." The authors don't seem to think California is in the southwest. Ah, well, I thought, maybe there's something of value in here. And was there ever.

This is the best book I've ever seen for an adult beginning gardener. The first 75 pages are by Rob Proctor. The blurb lists him as the former Director of Horticulture and Artistic Director for the Denver Botanic Gardens. He honed his writing skills on 13 previously published books. His style is straightforward, easy to read, and easy to understand. He won my enthusiastic approval with statements like, "Whoever said that a weed is just a flower growing in the wrong spot must have been on heavy medication or never ran into the likes of bindweed, kudzu, bittersweet, thistle, and various ivies," and, "Many gardeners expand their options by clever gardening known as 'zone denial."

In his 75 pages, he covers just about every aspect of gardening in short, focused paragraphs that acquaint the reader with all the jargon and concepts that more experienced gardeners throw around to impress the less experienced. He encourages his readers to dig in and get going. And he tells us to be prepared to make mistakes. He admits that even with all his experience, he still kills plants, but he also reminds us of why we garden and of the joy we experience from it.

The second half of the book is written by Janice Busco. Busco lists herself as an environmental horticulturist. I'm not quite sure what that is, but she knows her onions, and her kniphofias and her aquilegias, as well as a lot of other plants. This section seems more sedate than the first half. It's as informative, but not as much fun. Still, it's useful for a beginning gardener

How to Get Started in Southwest Gardening (ISBN 1-591861-60-8) is paperback and includes good color photos with garden ideas, a list of resources, and an index. It also includes a 70-page listing of recommended plants, including photos, similar to what you would find in the Sunset book, but with one really good addition. Each plant has a list of companion plants that will compliment it, something useful for all gardeners, not just beginners. Although some of these plants won't grow in San Diego, most will and are available locally. For those that won't grow here, you may want to practice a little "zone denial" when you see the photos.

The book lists at \$19.99, but I paid \$3.99. They may still have it at Borders. You can call your local store or check their web site. If you don't find it there, there's always the web. This book is worth looking for.

#### **Community Outreach**

By Linda Johnson

#### PET-FRIENDLY GARDENING

Are you a gardener AND a pet-lover? If yes, there are numerous resources available to learn how to enhance your garden for the mutual enjoyment of pets and humans. It is easy to combine the love of gardening with the love of pets, and to also create a fun and harmonious environment for both. See below for tips and events for you and your pets to enjoy together!

#### **Pet-Friendly Plants**

Prior to adding any plants to your garden or home, do some research and learn which plants may be toxic or pose other dangers to your pets. For example, azaleas can cause stomach and abdominal pain in pets; water hemlock can cause convulsions, seizures and even death; and wild mushrooms can produce fatal toxins. Plants with prickles, spines and thorns present unnecessary backyard dangers as well. Create safe, inviting play places with non-toxic, colorful plants instead! Visit www.aspca.org/pet-care for more information.

#### Pet Safety in the Garden

**Watering:** Make sure you keep potted plants out of your pet's reach, and avoid using chemicals or pesticides in your water. If your pets drink from the flowerpot/saucer, they may end up in the vet's office — or even worse!

**Fencing:** Ensure your dog or cat is safe in your yard by having a fence, which can keep them from exposure to neighbors' yards and possibly chemicals, pesticides and toxic plants.

**Pathways:** Dogs need exercise; paths give them designated spaces as well as a venue to perform their perceived job: to patrol your property and keep out intruders. Provide a few feet along fences for a perimeter path to satisfy both needs. If your dogs have already created their own paths through the garden, turn their well-worn routes into proper pathways.

**Room for play:** Grassy space is essential for pet play. Provide a swath of grass and they'll be less likely to run laps through your vegetable garden.

**Shade and shelter:** Dogs enjoy basking in the sun...so give them a deck or a patch of lawn for sunbathing. Be sure to also provide them with cooling retreats so they don't get overheated. They'll enjoy arbors, pergolas, and other shade structures along with their owners.

**Pet waste:** Lawns and flowerbeds do not need to be the areas where pets relieve themselves. Set aside a corner of your yard as a toilet area; train your pet to eliminate there and nowhere else. (Consult a dog-training manual for instructions). Cover the designated area with materials such as flagstone, pea gravel, bricks, or cedar chips, all of which are easy to clean and maintain.

**Pesticides, fertilizers and other toxins:** Tightly seal containers, and store out of your pet's reach. Carefully follow instructions on the product's label. And be mindful of other not-so-obvious pet toxins (citronella candles, bug baits, flea products, pool and pond treatments, rodent traps, etc.).

#### **Pet-Friendly Events**

Cuyamaca College's Water Conservation Garden is open late every Wednesday until 7 pm and offers a new program: **Dog Days of Summer!** For this special program, the Garden loosens its "no dogs" policy and invites visitors and their leashed canine friends to stroll the Garden on summer evenings; admission is free! Visit www.thegarden.

The San Diego Humane Society offers classes on "Planting with Your Pooch". Contact (619) 243-3424 or visit www.sdhumane.org.

# QUALITY We never good!

**Briggs Tree Company, Inc.:** 

- Over 200 acres in production
- Full-scale ornamental nursery flats to 4" color, shrubs, vines and trees
- Unusual plant varieties and new introductions
- · Commitment to quality and service
- In-house purchasing agent
- Delivery anywhere in the continental US



### JULY PLANT FORUM PHOTOS BY JANINE FREE









#### May 23 Coffee in the Garden,

#### DON AND JEANETTE YECKEL, LA JOLLA



Above: Bunnies in Yeckel garden Right: Don Yeckel in his garden Photos: Linda Freithaler



Front of Yeckel garden Photo: Linda Freithaler



Tiny village in Yeckel garden Photo: Linda Freithaler



Oriental area of Yekel garden Photo: Linda Freithaler

# June 19 Coffee in the Garden,

#### CAROL COSTARAKIS AND ROLF HAAS, UNIVERSITY CITY



Backyard fish pond Photo: Carol Costarakis



Colorful foliage at Carol's garden Photo: Susan Morse



Whimsical succulent container Photo: Susan Morse



Glass mosaic table made by Carol Costarakis Photo: Susan Morse

# June 27 Volunteer Appreciation Party,

#### SUSAN AND FRANK ODDO, ELFIN FOREST



Succulents with happy frog Photo: Pat Huff



Succulent water garden Photo: Barbara Raub



Some of our happy volunteers
Photo: Mark Garron

# JULY 3 COFFEE IN THE GARDEN,

#### MARCIA VAN LOY, CLAIREMONT



Marcia's steep terraced slope Inset: Hostess Marcia Van Loy Photos: Pat Crowl



Looking down the waterfall to Marcia's koi pond below Photo: Barbara Raub



Birdhouses made by Marcia Photo: Linda Freithaler

#### SDHS SPONSOR **J**

Steve & Shari Matteson's

#### **BUENA CREEK GARDENS**

Not Just a Plant Nursery, A Botanical Destination! Come stroll our 4-Acre Display Gardens, Have a Picnic, Read a Book Amongst the Redwoods or Giant Bamboo...

# Visit our website www.BuenaCreekGardens.com for details about special activities this month

FALL & WINTER HOURS: Wed - Sat 9am to 4pm; Sun 10am to 4pm Closed Mon & Tues



418 Buena Creek Road San Marcos, 92069 (760) 744-2810

www.BuenaCreekGardens.com 10% discount for SDHS members

#### SDHS SPONSOR **J**



#### Professional

quality for professional results since 1925





800.697.3683 • www.KelloggGarden.com

## SHARING SECRETS

This column is written by you, our members! Each month we'll ask a question, and print your responses the following month.

The question for August was: What do you do to prevent soil from coming out the bottom (or top) of your pots? (Thanks to Merrilee "Annie" Morgan for this question idea.)

David Bittar uses, "Lots of pot shards and stones."

Linda Bresler does, "several things to prevent soil from coming out of the bottom of my pots. Usually, I put a I-2 inch layer of small stones in the bottom of my pots for drainage. I try to put the largest of the stones over the hole so any smaller stones don't fall out. Sometimes, I put a coffee filter over the hole first. If I have any small pieces of mesh wire, I sometimes use that at the bottom of the pot. I always put my layer of stones over either the coffee filter or mesh wire. Generally, not much soil falls out of the pot after all this is done."

Pat Campbell uses screening, "I prevent soil from coming out of the bottom of my pots with a small piece of screening, which I have saved after rescreening old screen doors, cut a little bigger than hole in the pot or a little smaller than the bottom of the pot, depending on the kind of holes in the pot (sides or bottom, single or multiple). That also helps keep out ants and keep roots in to some extent. (I hope no one tells me this is a bad practice!)"

Pam Ciborowski uses a coconut by-product: "For the last three years, I've had the best luck using cut pieces of coconut fiber - usually a generous piece at least 2 to 3 times the size of each drainage hole. I have purchased the large replacement liners & they are really reasonable, as well as easy to cut. So far, all of my containers seem to drain well and I don't lose soil."

David Clarke also screens his pots: "I place some screen door screen on the bottom of the pot then layer on small stones that I have collected from the garden to facilitate drainage (and keep the screen material in place). Soil goes on top. It has functioned well for several years in some pots. This has worked for succulents too."

Cheryl Coates wrote, "I put a coffee filter in the bottom of pots to prevent soil from draining out so badly. I suppose you could put one on top of the soil too, and cover it with sphagnum moss or pebbles."

Jim Duggan said, "With my bulbs, which require a very sandy mix, I place small stones over the drainage holes. The water still gets out fine."

Bea Ericksen also likes a screen: "I put screen at the bottom of my pots to keep the soil from seeping out when I water. Also, I water gently with the hose to keep the soil from splashing out at the top."

Linda Espino wrote: "I cut up screen for the bottom of the pots. I used to use broken pieces of clay pots but was told that it is not advisable anymore. Is this true? If so, why not?" [Editor's note: As far as I know, broken pot shards are fine, but if anyone knows otherwise please let me know!]

Lynn Ford likes bark and moss: "I either put a small handful of bark chips in the bottom of the pot first, or a thin layer of moss, and then put the dirt in on top. Either seems to work and I usually use the bark because the moss retains the moisture more, but sometimes the plants want that - so it depends. But it does keep the dirt in the pot."

Stevie Hall uses peanuts: "I put saved packing peanuts into a Von'stype bag or smaller and lay that at the bottom of the pot. I use plastic just because that is what I generally have on hand; I poke some holes in it, too, so it can't seal the opening. I think it would work fine w/ the paper bag, maybe even better because over time the bag would break down."

Felipe Hernandez, Jr. like pebbles: "For bottom holes I have found gravel to be good not only in preventing soil from coming out of the bottom but also when it comes time to pull out an established tree from pot it is easier to do. For the top I use a mulch or beach pebbles."

Cheryl Leedom said, "After trying everything over the years from pottery shards, stones, screen pieces, etc. I finally learned a great tip from Jeff Moore at Solana Succulents. Jeff taught a wonderful class at SD Botanic Garden on creating an undersea dish garden with succulents. His tip was to use self-adhesive fiberglass mesh drywall joint tape, available from Home Depot. The tape is 2" wide and comes on a convenient 150' roll and only costs a few dollars for a lifetime supply! You just snip off a piece and stick it over the hole. The tacky adhesive backing keeps it in place while filling the pot with potting soil. The mesh tape is bright yellow, so the roll is easy to find in the garden, which is particularly helpful if you're like me and set things down where they don't belong, then forget where you put it! Thanks, Jeff, for the great tip! (And I LOVE my undersea garden too!)"

Wanda Mallen uses screening, too: "Gary has cut up a bunch of different size pieces of window screening that I use to cover the holes in pots. For top dressing, I use different kinds of rocks for succulents and bark for tropicals. This is more for decoration and moisture retention than to keep the soil from coming out."

Jackie McGee uses a coffee filter, "When I am planting in a pot I always use a coffee filter in the bottom. Soil doesn't fall out and it allows for good drainage."

Janet Milliken has a simple approach: "just put in a rock or two or three and make sure the drainage of water isn't blocked.. unimaginative, but it works for me."

Merrilee "Annie" Morgan also uses Cheryl's drywall tape, and she adds, "I like [this method] better than a rock or piece of broken terra cotta pottery since I know it actually fits over the holes and it lets the water out but not the soil. For a 3/4" hole I cut two strips about 2-3" long and put the first one down pressing so it will stick, and then press in the second one crosswise. Of course it works better on a clean dry pot. The tape is sold at Lowes, Home Depot, etc. in either white or yellow for less than \$5. I always buy yellow so I can find it easier in my gardening drawer; it should not be kept out where it will get moist. I learned this trick from Jeff Moore at Solana Succulents many years ago and have used it since for tiny to large pots."

Ruth Ann Parker is another screen fan: "I save old window screens and remove the screening. Then I cut a circle the size of the pot's bottom with a few added inches to the circumference and tuck it into the pot. Place a small amount of soil first so the edges remain upright against the sides of the pot. Good drainage and very little soil spills out. If screens are hard to find, Costco or Lowe's carries fiberglass screening material in rolls."

Minna Riber uses panty hose: "Depends on what is going into the pots and where they are to be located. African Violets get old panty hose where some plants get broken crockery or even broken plastic from old plastic pots. Notice it is all recycled material. I recycle Styrofoam cups and pot on seedlings in them before putting them into the ground or potting them on."



SDHS SPONSOR



#### SDHS SPONSOR **J**

# agri building healthy soils service inc compost mulch soil recycled from local greens

800 262 4167

#### El Corazon Compost Facility

3210 Oceanside Blvd. Oceanside, CA 92056 760 439 9920 www.agriserviceinc.com



#### SDHS SPONSOR **J**



#### Secrets Continued from page 15

Sharon Swildens likes special fabric: "I cut out a circle of landscaping fabric (the kind that lets water drain out) and place it over the hole before I add the soil."

Susi Torre-Bueno is another coffee filter fan: "One coffee filter can be cut into smaller pieces, each of which should be at least 2-3 times the size of the hole it is covering."

Marilyn Wilson wrote, "When the handyman finished covering the garage air vent with quarter-inch metal mesh to keep the fire insurance people happy, I cut the leftover stuff into small pieces for pot bottoms. It works well and lasts FOREVER."

#### The question for next month is:

What has been your biggest surprise in your garden this year? Send your reply by August 5 to info@sdhortsoc.org.  $\mathcal{J}$ 

#### SDHS College Scholarships Continued from page 5

with a major in Landscape Architecture. He chose his major as early as 12 when he began helping his family in their gardening services. He plans later to obtain an advanced degree at Cal Poly Pomona. His dream is to own a landscape architecture firm with which to help solve some of our environmental problems by an emphasis on Green Design.

Our awardee from Cuyamaca College was Toni Ontiveros, a Nursery Technology, Landscape Design and Biology Major. She has a deep love of nature and concern for the environment. Her zest for horticultural knowledge doesn't end with a well-earned degree at Cuyamaca; she hopes to continue at SDSU to study for a Biology degree in plant sciences.

All three of our scholarship winners have accepted our invitation to attend the August 9th monthly meeting to be recognized. We hope that a large audience will be on hand to congratulate them.

#### **Trees** Continued from page 7

removals can run \$1,000 or more, so plan wisely this time. Then proceed to your local nursery and buy a few decent specimens. Just for kicks, get three trees. One should mature to be as large as possible for the space. If desirable, also consider a fruiting tree. Altogether this might set you back \$200, since I recommend buying I5 gallon-size max! An average size residence in San Diego can usually accommodate 3-5 trees. Now fix that driveway. Repair costs vary from \$200 - \$3,000. Finally, plant your new trees properly and wait a few years.

One well-placed tree in fifteen years could add 15% or about \$57,000 to a typical home value in our region. In fifty years, an enormous tree might be truly heritage quality and priceless. What an investment!

#### Remember: "The best time to plant a tree is twenty years ago. The second best time is now."

For more tree benefit information:

http://www.arborday.org/trees/benefits.cfm

http://www.treesaregood.org/treecare/tree\_values.aspx

http://www.treebenefits.com/calculator/index.cfm

Member Robin Rivet is an ISA Certified Arborist, serves on the Environmental/Sustainability Commission for the City of La Mesa, San Diego Regional Urban Forestry Council, CA Rare Fruit Growers, and UCCE Master Gardeners. She welcomes public inquiries. Next month: "How to select a tree." \*\*

#### Thanks Volunteers and Donors!

We have many members to thank for their much-appreciated help over the last three months. We couldn't do all this without your support! Photos of the first four events are on pages 12 and 13. In the July newsletter we thanked the designers and supporters for our display garden at the San Diego County Fair.

The June Volunteer Appreciation Party was beautifully organized by Paula Verstraete at the home of Susan and Frank Oddo. Other volunteers included Bette Childs, Mark Garron, Ed Keyes, Hilda & Neal King, CarolAnn Lewin, Susan Morse, Jane Morton, Evey Torre-Bueno, Melissa & Chris Worton, and Jim Wright. The generous donors for this event included: Agri Service, Bette Childs, Crowne Plaza San Diego, Evergreen Nursery, Sue Fouquette, Grangetto's Farm & Garden Supply, Green Thumb Nursery, Bobbi Hirschkoff, Kellogg Garden Products, Mary's Goodsnails, Mo Price, San Diego Botanic Garden, Sunshine Gardens, Walter Andersen Nursery and Cathy Tylka.

The May Coffee-in-the-Garden at Don & Jeanette Yeckel's garden included these volunteers: Nikki Alexander, Eva Heuser, Pat Huff, Ida Rigby, and Evey Torre-Bueno. The volunteers for our June Coffee at Carol Costarakis' and Rolf Haas's garden included Evey Torre-Bueno and Paula Verstraete. At the July Coffee at Marcia Van Loy's garden the other volunteers were Cathy Keller, Evey Torre-Bueno, and Lucy Warren.

A great many people volunteered as Horticulturists of the Day and/or helped with setup or takedown at our display garden at the Fair: Mary Abramenkoff, Kimberly Alexandra, Deb Batey, Ann and Bill Beckett, Nancy Bellomo, Patty Berg, Ellen Bevier, Karen Cassimatis, Bette Childs, Sarah Clayton, Pat Crowl, Carolyn Fossett, Mary Friestedt,

Continued on page 18

#### Aquaponics - What is it?

Aquaculture is growing fish Hydroponics is growing plants w/o soil Aquaponics is the combination of the two!

> Fish help the plants thrive Plants help the fish thrive

DIY Aquaponics Workshop August 27 & 28

**Encinitas Community and Senior Center** 1140 Oakcrest Park Drive

**Encinitas** 

A 1 and ½ day comprehensive workshop demonstrating aquaponics systems concepts and construction of a family sized aquaponics system

Workshop Fee \$199.00

For more information, please visit www.expertaguaponics.com or call (760) 613-2220

#### SDHS SPONSOR

12755 Danielson Court Poway, CA 92064 (858) 513-4900 FAX (858) 513-4790 Open 9-5, 7 days a week



3642 Enterprise Street San Diego, CA 92110 (619) 224-8271 FAX (619) 224-9067 Open 8-5, 7 days a week

Free Garden Classes at both locations on Saturday mornings www.walterandersen.com

#### SDHS SPONSOR



#### KEEP YOUR TREES BEAUTIFUL, SAFE AND HEALTHY!

- Expert Tree Pruning & Removal Tree & Shrub Fertilization
- Certified Arborist Consultations

All jobs personally supervised by owners Serving Rancho Santa Fe Area Since 1977





(858) 756-2769

Lic# 658986



#### SDHS SPONSOR **J**



#### **Aristocrat Landscape**

Water-Wise Landscapes

- Spring cleanup
- Organic maintenance
- Xeriscape installation
- Synthetic turf

(800) 329-9887

www.AristocratLandscape.com

Lic# 633203

10% discount for SDHS members

#### SDHS SPONSOR



Use decollate

snails as a

biological

method for

control of

brown garden

#### Mary's GoodSnails "GoodSnails to Eat

the Bad Snails!

Mary Chidester Borevitz (760) 744-9233

Order online: www.goodsnails.com Email: mary@goodsnails.com

912 Cassou Road, San Marcos, CA 92069 (mail only)



Pottery, Fountains & Garden Gifts

Design Services & Delivery Available

All pieces are hand selected for quality, design and color!

Tues-Sun 10am-5pm Closed Mondays

#### new location!

142 S. Cedros Ave (across from the Belly Up) Solana Beach, CA 92075

ph 858.481.POTS (7687)

www.courtyardpottery.com courtyardpottery@att.net



#### **Thanks** Continued from page 17



Mark Garron, Marilyn Guidroz, Robin Hermann, Alison Howard, Margaret & Peter Jones, Marie Keeler, Neal & Hilda King, Nancy Knight, Linda Lawley, CarolAnn Lewin, Sheldon Lisker, Roy Martins, Paula McDonald, Walt Meier, Charlotte Minter, Melissa Mora, Susan Morse, Al & Dora Myrick, Marilyn Nelson, Don Nelson, Deborah Nicklesen, Aleksandra Owczarek, Katie Pelisek, Mo Price, Barb Raub, Dale Rekus, Steve & Sharon Rose, Mary Roush, Gina Rubin, Sue Ann & Bill Scheck, Linda Shaw, Cindy Sparks, Kitty Sparrow, Anne Spindel, Susan Starr, Linda Stewart, Mayo Stiegler, Susi Torre-Bueno, Cathy Tylka, Vonnier Varner, Kay Worley, and Stephen Zolezzi.

# THANK YOU to Oasis Water Efficient Gardens

for donating the Opportunity Drawing plants at the August meeting.

Please visit them at: 10816 Reidy Canyon Trail Escondido 92026 (760) 744-8191 ext 3550

Open Wednesday through Saturday from 8am to 4pm and Sunday from 10 am to 4 pm Closed Mon and Tues
Visit website for map and other details www.oasis-plants.com

#### SDHS SPONSOR **J**

INDOOR GARDEN SUPPLY

# ORGANICS HYDROPONICS

New Location!

"Help us Grow and we'll help You Grow!"



**Innovative Growing Solutions** 

"Your Success is Our Success"

858.578.4477 www.IGShydro.com 5060 Santa Fe Street #D San Diego, CA 92109

10% discount for SDHS members

#### **Ocean Friendly** Gardens Program

Does your landscaping help or harm our ocean, bays, beaches and watersheds? Join our friends at Surfrider Foundation for a three-part, hands-on workshop to find out how you can improve our water quality, save water, and save money all while creating a beautiful garden. Surfrider initiated the Ocean Friendly Gardens Program to help its members and the general public take steps at their own homes to clean and prevent pollution reaching the ocean and start to restore urban watersheds. Water leaving residential and other developed sites can carry away and/or pick up pollutants on its journey to the ocean. This urban runoff has become one of the largest sources of ocean pollution. Ocean Friendly Gardens apply simple-to-install features to significantly reduce wet and dryweather runoff entering our watersheds and ocean.

The first part of the workshop begins on August 24, from 6-9 pm at the Encinitas Community Center. For more info, and to sign up, please visit www.ofg-sandiego.blogspot.com. 🖋

#### **Phil Tacktill Honored**

Bonsai expert and longtime SDHS member Phil Tacktill has been honored by having his Forest Planting bonsai added as part of the permanent North American Collection of the National Bonsai & Penjing Museum in Washington, D.C. His piece is displayed prominently along with Bonsai greats Princess Chichibu, Harry Hirao and Vaughn Banting. It is a great honor for him and it places San Diego on the Bonsai Map. The bonsai has been in training since 1956, and is a Picea abies 'Nidiformis' (Bird's Nest Spruce). J.







#### Solana Succulents

• Rare & Exotics • Container Gardens

#### Jeff Moore

355 N. Highway 101 Solana Beach, CA 92075 (858) 259-4568 www.solanasucculents.com

10% Discount for SDHS Members with this ad





Botany and Botanical Art Education

www.ArtPlantae.com

www.ArtPlantaeBooks.com

Books about botany & botanical illustration

www.ArtPlantaeToday.com

A blog for botanical illustrators

#### SDHS SPONSOR



#### SDHS SPONSOR



❖ Edibles ❖ Succulents Fruit Trees Drought Tolerant Plants

Pesticide-free since 1993

10% discount for SDHS members

330 South Cedros Avenue Solana Beach, CA 92075 (858) 792-8640

www.CedrosGardens.com

#### SDHS SPONSOR **↓**

"It's the bible of local gardening."

# Pat Welsh's SOUTHERN CALIFORNIA ORGANIC GARDENING: Month-By-Month

COMPLETELY REVISED AND UPDATED

Available at select nurseries
and bookstores everywhere

Published by Chronicle Books

www.PatWelsh.com



#### SDHS SPONSOR **J**

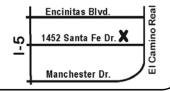


# Nursery, Maintenance & Design

Unusual plants, pottery and gifts

10% discount for SDHS members

Open daily 8am to 5pm 1452 Santa Fe Drive, Encinitas (760) 753-2852 www.barrelsandbranches.com



#### SDHS SPONSOR **J**

#### You're Invited:

For the Best in Bamboo, Palms, Cycads & now featuring Aloe, Agave, and other succulents.

Visit our 4 Acre Display Garden and see the newest and most unusual flora from around the world, including our special Australian, New Zealand and South African collections.

10% discount for SDHS members

2498 Majella Rd, Vista

760-758-6181



#### www.BotanicalPartners.com

#### SDHS SPONSOR **↓**



A visual delight, this book features over 100 full color photos of beautiful irises to inspire you. Includes growing advice.



This book makes a wonderful gift. Easy ordering through our online store:

Healing Time Books www.healingtimeBooks.com

#### **July Plant Forum**

By Susi Torre-Bueno

#### What is the Plant Forum?

Each month members bring in plants, cuttings or flowers and one of our horticulturists talks about them. What a great way to learn how these plants perform. All plants are welcome – EVERYONE is invited to participate. We encourage you to write descriptions similar to those below, and put them with the plant on the Plant Forum tables.

#### Tillandsia albertiana (Bromeliaceae) Argentina

While many Tillandsias are epiphytes, clinging to tree branches for support, this species is a saxicole, or rock-hugger, and was named for Argentine botanist Alberto Castellanos. The bright red flowers are rarely found in this genus, and that, in addition to its limited natural range, makes this diminutive plant (mature specimens are about three inches tall and wide) even more special. For more information visit www.rainforestflora.com/species/albertiana.htm. (Jim Wright, San Diego, 7/10) – S.T-B.

#### Tillandsia straminea (Bromeliaceae) Peru, Ecuador

Although most Tillandsias are fragrance-free, the violet-tipped creamy-yellow to white flowers of this genus are sweetly scented and appear over many weeks. *Bromeliaceae*, a publication of the Bromeliad Society of Queensland, notes that the scent attracts butterflies, which are pollinators for this species. A number of sources state that this is a variable species that can grow as large as two feet tall and wide (or even larger). This nearly rootless plant gets most of its moisture from fog. (Jim Wright, San Diego, 7/10) – S.T-B.

Thanks to Sue, Louise and Jim for bringing in plants. There will NOT be a Plant Forum in August. We hope many more people will bring in plants in September. In addition to the plants described above, those below were also displayed.

**What's that in front of the plant name?** Plants marked 3 are fully described in the *Plant Forum Compilation* (see www.SDHortSoc. org for details on how to order this valuable reference tool).

Can you spot the phony plant this month? The phony plant in the May newsletter was Lathyrus odoratus 'Stripper', DISROBE SWEET PEA.

Crassula perforata STRING OF BUTTONS, PROPELLER PLANT, SCARLET PAINTBRUSH (Sue Fouquette, El Cajon, 7/10)

Echeveria pulvinata PLUSH PLANT, CHENILLE PLANT (Sue Fouquette, El Cajon, 7/10)

- 3 Hoya carnauba CARWAX FLOWER (Plant Lover, El Cajon, 7/10)
- 3 Hoya carnosa WAX FLOWER (Sue Fouquette, El Cajon, 7/10)

Hydrangea cv. (Louise Anderson, San Marcos, 7/10)

#### **HOW TO READ THE PLANT FORUM ENTRIES**

[1] **Pastryus dulcis** [2] **'Cheerio'** [3] DONUT PLANT ([4] Pastryaceae) [5] 7-Eleven to Vons [6] This fast-growing annual produces copious quantities of distinctive edible fruit that is circular in shape with a central hole. The fruit resembles a donut, from which the common name derives. Provide ample moisture. ([7]Betty Crocker, San Diego,5/96) — [8] K.M.

- [1] Latin name (Pastryus dulcis); **bold** names indicate plants with full descriptions.
- [2] Cultivar ['Cheerio']
- [3] Common Name [DONUT PLANT]
- [4] Family [Pastryaceae]
- [5] Distribution [7-Eleven to Vons]
- [6] Description, comments, cultural directions [This fast-growing...]
- [7] Name and city of member, date plant displayed [Betty Crocker, San Diego, 5/96]
- [8] Initials of person who wrote description [K.M.]

#### **July Meeting Report**

Exactly three years ago award-winning garden photojournalist Debra Lee Baldwin, a SDHS Life Member, spoke to us about her book Designing with Succulents. That book has been among the top 20 best-selling garden books on Amazon.com since its release; it is now in its fourth printing and is even available in French. Debra's newest book, Succulent Container Gardens, is likely to be an even bigger sensation. Not only is it beautiful and exceedingly useful, it acknowledges the fact that in most of the country outside of Southern California, succulents need to be grown in pots so they can be brought indoors in the winter. As Debra said, "San Diego is the epicenter of succulents," and we're fortunate to be able to grow ours in the ground.

Most succulents hail from dry climates, and, "as a rule of thumb, the fatter and fleshier the succulent the less water it needs." To look their best, however, these plants do, "appreciate the extra water of home gardens," as long as the drainage is good so their roots don't rot. Debra thinks that the intrinsic toughness of succulents makes them, "the closest thing to plastic in the plant kingdom." Their water-storing foliage has a practical side: at the Rancho Santa Fe garden on the cover of her first book succulents planted around the home had saved the house from the 2007 wildfires!

Debra noted that, "the most important design element is repetition. Plants themselves can embody beautiful repetitions," and she showed many beautiful examples of this. To illustrate her thesis that, "the second most important design element is contrast," we saw numerous examples, including succulents whose, "red edges make the green leaves POP."

"When selecting containers," she said, "start with whatever in your house is non-negotiable. For example, repeat the blue trim of your house with a blue glazed pot. In a perfect world you would

accessorize with related pots, but just don't have plastic pots." She also recommended, "trying out plants in different pots in the nursery," before purchasing their containers.

Her third principle of good design is, "sophisticated whimsy," and added that, "repetition taken to an extreme equals whimsy." We saw many examples of this idea, where the plant was perfectly matched to its pot for maximum impact – and to elicit a grin from the viewer.

One final design element: top dressing your containers with a layer of pebbles or something else to cover the bare soil. "Top dressing is your secret weapon when doing a container garden; it gives a polished look," Debra told us, and her book has many beautiful examples of this.

Debra thinks that, "a love of flowers is hard-wired into us," and asked, "How cool is it that so many succulents are rosette shaped - like flowers that never fade - plus they also bloom? The latest thing is a vase of succulents or using them in a bridal bouquet," or elsewhere as flowers. (Your editor's daughter-in-law used succulents for boutonnieres at her wedding.)

Thanks, Debra, for showing us how to make beautiful container gardens with our succulents, which we too often take for granted. We're honored to count you among our members.

The SDHS website has Debra's handouts on Do's and Don'ts of Succulent Garden Design and a Basic Plant Palette. Go to our Water Conservation page and click on Plant Lists for Water Conservation until you see the section from our July 12, 2010 meeting.





Water Budgeting (WELO), Storm Water Pollution Prevention, Urban Watershed Restoration, Native Habitat Creation, Residential Stewardship LEARN:

WHEN: Intensive Series August 10 - 14, 2010 Train the Trainer (T3) Day August 10

WHERE: Rancho Bernardo Inn and Spa in San Diego

\$1,375.00 Daily organic breakfast, lunch and snacks INCLUDED. COST:

Welcome cocktail reception August 10 and Closing Dinner August 14 INCLUDED.


(T3) Seminar Only: \$200.00 Cocktail reception INCLUDED.

Members of **APLD**, **CLCA** and **ASLA** \$1,200 for Intensive (SAVE \$175) Scholarships are available to environmentally-focused non-profit organizations. (Please inquire.)





Learn the San Diego Floral Association history by reading articles written by



the founding members and authors who came after them. **256 pages.** See pictures of members, flower shows, early magazine covers and other activities.

Enjoy the long history of our magazine. Available at SDFA office.

\$30. including tax

GREAT GIFT IDEA!

1650 El Prado #105, San Diego, CA 92101-1684

#### **Classified Ads**

FREETO MEMBERS; call Susi at (760) 295-7089 for details.

BOOK SEARCH: I am looking for copies of The Encyclopedia of Australian Plants, all volumes EXCEPT #'s I & 2. IF you know of anyone with ones for sale, I would love to buy them. Contact Bruce Hubbard at BHubbardMD@aol.com.

FREE PLANTS: Have two 7' tall pencil trees (Euphorbia tirucalli) in Ocean Beach.
You dig and remove. Call Ruth Sewell at (619) 222-3121 or Rodd at (619) 223-1297.

# **36%** on subscriptions to *Pacific Horticulture*

Only \$18/year brings you a beautiful full-color magazine all about West Coast gardening!

Each fascinating issue has articles on places to visit, unique gardens, plant info, and lots more.

To subscribe to this exceptional publication send \$18 with your dues



#### PLANTS COMPREHENSIVE \*

#### **HORTICULTURE & LANDSCAPE**

www.plantscomprehensive.com

Consulting, design, installation, irrigation, pruning/lacing/shaping/grooming, grafting, problem and situational diagnosis and resolution

619.223.5054

Certified Arborist C27 893456

619.302.1550

#### SoCal Nativescapes



#### SDHS SPONSOR **J**

# MULTIFLORA ENTERPRISES Rare & Unusual Palms, Fruits and Flowering Shrubs & Trees

Horticultural Consultation, William Skimina 760.723.8886 ❖ bitaski@aol.com

Online Catalog: MultifloraPlants.com

Specializing in Protea and other plants native to Australia and South Africa.

"The largest Protea Nursery in the United States."

#### **Blossom Valley Protea**

Walter & Margot Parkola
Nursery hours by appointment
online at: www.blossomvalleyprotea.com

Mail: P.O. Box 21094 El Cajon, Ca. 92021 Phone: 619-561-8287 Cell: 619-322-5627 E-mail: walterparkola@bvprotea.com

25 Years Experience in So. California



Sunset Horticultural Services (760) 726-4411

Professional solutions to problems with plants, soil and irrigation

Award-winning garden designs water-wise • low maintenance

#### SDHS SPONSOR



### Weidners

The Garden Show Place

#### GARDEN COLOR!

Open March 1st through Labor Day

Six days a week ~ Closed Tuesdays Open 9:00 - 5:00

Flowering Plants ~ Succulents Perennials ~ Bedding Plants

East of I-5 between Leucadia & La Costa exits

(760) 436-**21**94

www.weidners.com

Now on Facebook!

#### **SDHS SPONSOR**



Nonprofit Organization U S Postage PAID Encinitas, CA 92024 Permit No. 151

#### **Change Service Requested**





August 21 and 22, 2010 | 9 am - 5 pm



The Garden will be buzzing with artists of all kinds—sculptors, painters, glass artists, potters, gourd and fiber artists, and more—creating and selling their work. Pockets of music will enhance your experience along with great food.

**Tom Woodham**, senior editor of *Veranda* Magazine, will give two presentations:

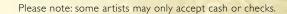
Decorative Elements in the Garden, Saturday at 1 pm and Entertaining—Veranda style, Sunday at 1 pm

Children's art activities will be offered by the California Center for the Arts, Escondido with the San Diego Botanic Garden.

Cost: Free with admission to the Garden.

San Diego Botanic Garden, 230 Quail Gardens Drive, Encinitas, CA 92024

www.SDBGarden.org



HORTICULTURE

# **Courses and Careers in Horticulture CUYAMACA COLLEGE**

# ORNAMENTAL HORTICULTURE FALL 2010 CLASS SCHEDULE AUGUST 23, 2010 - DECEMBER 17, 2010

| Course Name                                | <u>Instructor</u>        | Day/Time                    |
|--|--------------------------|-----------------------------|
| Xeriscape – Water Conservation             | Schultz                  | M 7:00 – 8:50 pm            |
| Floral Design I                            | Citrowske                | M 4:00 - 8:50 pm            |
| Wedding Design I                           | Butler                   | W 4:00 – 8:50 pm            |
| Fundamentals of OH                         | Monroe                   | T 12:00 – 4:50 pm           |
| Fundamentals of OH                         | Schultz                  | M 5:00 – 6:50 pm            |
| Sat 8/28, 9/18, 10/2, 10                   | 0/16, 10/30, 11/13, 12/4 | 8:00 am – 2:10 pm           |
| Plant Materials: Trees & Shrubs            | Schultz                  | W Noon − 2:50 pm            |
| Plant Materials: Trees & Shrubs            | Schultz                  | W 4:00 – 6:50 pm            |
| Landscape Drafting                         | Holladay 8 Weeks 8/30-   | 10/22 – M 5:00 pm – 9:10 pm |
| Intro to Landscape Design                  | Holladay                 | T 5:00 – 9:50 pm            |
| Advanced Landscape Design                  | DeLorenzo                | Th 5:00 – 9:50 pm           |
| Turf & Ground Cover Management             | Spardy                   | T 7:00 – 8:50 pm            |
| Sat 9/11, 9/25, 10/9, 10/23,               | 11/6, 11/20, 12/11       | 8:00 am – 2:10 pm           |
| Annuals & Perennials                       | Rottke                   | M 2:00 – 4:50 pm            |
| Advanced CAD Landscape Design              | Sumek                    | F 12:00 - 2:30  pm + online |
| Landscape Construction: Concrete & Masonry | Mitchell                 | W 5:00 – 6:50 pm            |
| Sat 9/11, 9/25, 10/9, 10/9                 | /23, 11/6, 11/20, 12/11  | 8:00 am – 2:10 pm           |
| Principles of Landscape Irrigation         | Monroe                   | W Noon – 3:50 pm            |
| Greenhouse Plant Production                | Palafox                  | Th Noon – 4:50 pm           |
| Landscape Water Management                 | Schultz                  | T & TH 5:00 – 6:50 p.m.     |
| Urban Forestry                             | Simpson 5 Weeks 8/23     | − 9/24 Th 5:00 − 6:50 pm    |
| Sat 8/28, 9/18                             |                          | 8:00 am – 2:25 pm           |
| Arboriculture and Palms                    | Simpson 5 Weeks 9/27     | – 10/29 Th 5:00 – 6:50 pm   |
| Sat 10/2, 10/16,                           |                          | 8:00 am – 2:25 pm           |
| Tree Surgery and Special Pruning           | Simpson 5 Weeks 11/1     | – 12/11 Th 5:00 – 6:50 pm   |
| Sat 11/13, 12/4                            |                          | 8:00 am – 2:25 pm           |
| Business Management for OH                 | Switzer                  | W 7:00 – 9:50 pm            |
| Cooperative Work Experience                | Simpson                  | Hours To Be Arranged        |

Cooperative Work Experience Required Orientation Friday, 8/27 5:00 pm in M-111

FOR ADDITIONAL INFORMATION CALL (619) 660-4262 or VISIT THE ORNAMENTAL HORTICULTURE WEBSITE www.Cuyamaca.edu/ohweb

APPLY AND REGISTER ONLINE AT THE CUYAMACA COLLEGE WEB SITE <a href="www.Cuyamaca.edu">www.Cuyamaca.edu</a>



#### 14<sup>th</sup> Annual Aggie Open Golf Tournament



#### Bonita Golf Club Friday, October 22, 2010

To benefit the Cuyamaca College Ornamental Horticulture & Cuyamaca College Botanical Society

10:30 a.m. Registration

12 Noon Tee Time

# Sponsorships and Players Welcome For More Information Contact: Brad Monroe 619-660-4261

#### Registration and Sponsorship Information available Online at: www/Cuyamaca.edu/ohweb





### **FALL 2010**









**MiraCosta College, Oceanside Campus** 1 Barnard Drive, Oceanside, CA 92056

**MiraCosta College, San Elijo Campus** 333 Manchester Avenue, Cardiff, CA 92056

#### MiraCosta College

# Horticulture Associate Degree or Certificate Program

Effective Fall 2010

At MiraCosta, you can earn an associate degree or a certificate in a variety of programs including agri-business management, arboriculture, floriculture, irrigation technology, landscape architecture, landscape management, nursery production, wine technology and more. Some certificates take as little as two semesters to complete!

To receive a fall course schedule with complete details and enrollment information, call (760) 795-6615. For more information about MiraCosta College's Horticulture Program, call Claire Ehrlinger at (760) 795-6704.

#### **Classes at MiraCosta start August 23**

Community colleges are still California's best buy in higher education. Enroll now!

See back for courses offered this fall.

#### Horticulture Department Fall Orientation

#### Wednesday, August 18, 5-7 p.m.

MiraCosta College Horticulture Building, Room 7001 1 Barnard Drive, Oceanside, CA Parking available in lots 7A and 3E, no permit required.

Join us for our Fall Orientation and find out how our program can get your life moving in a new direction. Come meet our professors; tour our facility; and learn about career, internship and scholarship opportunities. Everyone is welcome, including prospective and current students!

For more information contact Meghan Blair (760) 757-2121, ext. 6533 or mblair@miracosta.edu

www.miracosta.edu/hort

#### MiraCosta College Credit Courses • Fall 2010

Class # Days Time Instructor Units Room # Class # Days Time Instructor Units Room #

#### **HORT 110 Basic Horticulture**

Covers seed production, propagation of plants from seeds and cuttings, potting and planting media, bedding plants, greenhouses, and aspects of vegetable crop production. Meets at off-campus farm location in Valley Center. CSU

| ARCHI'S AC | CRES |                |             |     | Room # |
|------------|------|----------------|-------------|-----|--------|
| 3030       | M    | 10:00am-2:45pm | FAIRLEIGH M | 3.0 | TBD    |

#### **HORT 115 Soil Science**

Problem solving techniques that apply to Southern California soils are emphasized, including fertility, salinity, pH, calcium, and specific toxicities. CSU; UC

| OCEANSIDE CAMPUS |               |             |     | Room # |
|------------------|---------------|-------------|-----|--------|
| 2043 TH          | 5:00pm-9:45pm | FAIRLEIGH M | 3.0 | OC7003 |

#### **HORT 116 Plant Science**

This course covers the basic principles of plant science pertaining to food and ornamental plants and addresses plant taxonomy and nomenclature. Students are required to attend field labs and field trips. CSU; UC

| OCEANSIDE | E CAMPUS | 3              |           |     | Room # |
|-----------|----------|----------------|-----------|-----|--------|
| 2045      | MW       | 12:30pm-3:15pm | KINNON C  | 4.0 | OC7003 |
| 2047      | TTH      | 12:30pm-3:15pm | MESSINA J | 4.0 | OC7003 |
| 2049      | MW       | 5:00pm-7:45pm  | BENDER G  | 4.0 | OC7003 |

#### **HORT 117** Plant Identification: Trees, Shrubs, and Vines

This course covers the identification, growth habits, culture, and ornamental use of plants found in Southern California landscapes. It emphasizes botanical and common names, plant family relationships, and environmental adaptations. Students are required to attend field trips both on and off campus. CSU; UC

| OCEANSIDE CAMPUS/SAN ELIJO CAMPUS IN CARDIFF                  |      |                |             | Room # |        |  |
|---|------|----------------|-------------|--------|--------|--|
| 2051  | TH   | 6:00pm-8:45pm  | EHRLINGER C | 3.0    | OC7051 |  |
|   | &S   | 8:00am-12:30pm |             |        | SAN406 |  |
| +4 hours 30 mins every other Saturday from 8am-12:30pm begin- |      |                |             |        |        |  |
|   | nina | 9/4.           |             |        |        |  |

#### **HORT 118 Arboriculture\***

This course covers the care and management of ornamental trees including fertilization, irrigation, integrated pest management, pruning techniques, safety equipment and practices, climbing, repairs, bracing, cabling, and tree removal.

| OCEANSIDE   | CAMPUS     |                |           |     | Room # |
|---|------------|----------------|-----------|-----|--------|
| +2063   | M          | 6:00pm-8:45pm  | HOLCOMB S | 3.0 | OC7053 |
|   | &S         | 8:00am-11:55am |           |     | OC7053 |
| +3 hours 55 mins every other Saturday from 8am-11:55am begin- |            |                |           |     |        |
|   | nina 8/28. |                |           |     |        |

#### **HORT 126 Landscape Irrigation**

Covers site analysis, design, engineering, installation, and maintenance of landscape sprinkler and drip systems. CSU

| OCEANSIDE O | CAMPUS |               |             |     | Room # |
|-------------|--------|---------------|-------------|-----|--------|
| 2053 \      | Ν      | 5:00pm-9:45pm | EHRLINGER C | 3.0 | OC7051 |

#### **HORT 127 Landscape Design**

Principles of design for residential projects. Students will prepare a site analysis, plot plan, presentation drawings, and budget for a typical residential site. CSU

| OCEANSIDE | CAMPUS  |                                   |             |     | Room #           |
|-----------|---------|-----------------------------------|-------------|-----|------------------|
| 2069      | W<br>&W | 10:30am-12:30pm<br>12:30pm-3:15pm | FAIRLEIGH M | 3.0 | OC7051<br>OC7051 |

#### **HORT 128 Landscape Construction**

Covers architectural building components including benches, planters, walks, patio decks, fences, retaining walls, and enrichment features. CSU

| OCEANSID | E CAMP | PUS                       |                  |           | Room #     |
|----------|--------|---------------------------|------------------|-----------|------------|
| 2061     | TH     | 5:00pm-6:45pm             | CONGER D         | 3.0       | OC7053     |
|          | &S     | 8:00am-1:45pm             |                  |           | OC7001     |
|          | +6 h   | ours every other Saturday | y from 8am-1:45p | om beginr | ning 8/28. |

#### **HORT 144 Nursery Management and Production**

Includes cutting/seed propagation methods and systems, soils, water, pest management, fertilization, pruning and staking, and production management. Field trips to local nurseries. CSU

| OCEANSID | E CAMPUS |                |          |     | Room # |
|----------|----------|----------------|----------|-----|--------|
| 2065     | T        | 6:00pm-7:45pm  | KINNON C | 3.0 | OC7003 |
|          | &S       | 8:00am-10:45am |          |     | OC7003 |

#### **HORT 145 Introduction to Enology**

(Material Fee: \$85.00) Students will be presented with an overview of the history and development of winemaking, detailing the grape varieties produced in the major wine-producing regions. Students must be 21 years old to enroll. CSU; UC

| OCEANSIDE CAMPUS |               |             |     | Room # |
|------------------|---------------|-------------|-----|--------|
| +2060 F          | 6:30pm-9:15pm | COLANGELO D | 3.0 | OC7053 |

#### **HORT 147 Wines of California**

(Material Fee: \$85.00) This course is designed for students to increase their knowledge of the technical, historical, social, and marketing aspects of wines and winemaking. Students must be 21 years old to enroll and pay a lab fee.

| OCEANSIDE C | AMPUS           |             |     | Room # |
|-------------|-----------------|-------------|-----|--------|
| 3032 V      | V 6:30pm-9:15pm | COLANGELO D | 3.0 | OC7053 |

#### **HORT 148 Introduction to Wine Production**

This course will provide beginning winemakers with basic "how to" instructions and also provide advanced technical training on aspects of winemaking.

| LATE-START/OCEANSIDE                      |   |                     |     | Room # |
|---|---|---------------------|-----|--------|
| 2059                                      | Τ | 6:30pm-9:15pm STAFF | 1.5 | OC7053 |
| THIS IS A LATE-START CLASS, (09/14-11/02) |   |                     |     |        |

#### **HORT 171 Floral Design I**

(Materials Fee: \$200.00) Theory, techniques, and skills practiced in the floral design industry. Instruction in basic design principles, cut flower preparation and care, merchandising and packaging. CSU

| OCEANSIDE CAMPUS |               |              |     | Room # |
|------------------|---------------|--------------|-----|--------|
| 2055 W           | 5:30pm-9:15pm | PATTERSON DE | 2.0 | OC7001 |

#### **HORT 173 Wedding Design**

(Materials Fee: \$240.00) Traditional and contemporary styles of wedding bouquets, corsages, and boutonniere construction.

ADVISORY: HORT 171.

| OCEANSIDE CAMPUS |               |              |     | Room # |  |  |
|------------------|---------------|--------------|-----|--------|--|--|
| 2057 TH          | 5:30pm-9:15pm | PATTERSON DE | 2.0 | OC7001 |  |  |

#### **HORT 230 Landscape Architecture**

The advanced study and implementation of landscape design. Techniques for organizing and creating varied elements in the shaping of a landscape project dealing with diverse aspects of design. CSU PREREQUISITE: HORT 127.

| OCEANSIDE ( | CAMPUS |               |             | Room # |        |  |
|-------------|--------|---------------|-------------|--------|--------|--|
| 2067        | Τ      | 5:00pm-9:45pm | FAIRLEIGH M | 3.0    | OC7051 |  |

#### HORT 299P(3.0) Coop Work Exp — Occupational

For students whose work is related to their declared major. CSU COREQUISITES: Students must be employed in a position directly related to their declared major and must complete 75 hours of paid work or 60 hours of non-paid work per unit of credit.

NOTE: To receive instructor consent and permission number, students must submit employer contact information. Go to www.miracosta.edu/dataform or the Career Center in Building 3700, Oceanside campus, to complete the form. Questions? Call (760) 795-6772.

2073 ARR STAFF 3.0 THIS IS A LATE-START CLASS, (09/07-12/17).

#### What's Happening? for August 2010

The SDHS is happy to publicize items of horticultural interest. See other side for resources & ongoing events.

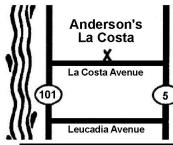
Send calendar listings by the 10<sup>th</sup> of the month before the event to calendar@sdhortsoc.org.

#### **▼**SDHS Sponsor

#### Anderson's La Costa Nuise & Garden Design Center

- ◆Full Service Nursery & Garden Design Center
- Over 200 Running Fountains
- ◆Trees, Shrubs, Vines, Succulents
- ◆Huge Greenhouse For Indoor Plants
- Large Selection of Pottery & Statuary
- **\*Benches & Trellises**
- **\*Professionals to Answer Your Questions**
- **\*Exquisite New Gift Shop**

#### .....Expect the Unusual



attractive to butterflies.

Open 7 Days a Week 8AM to 5PM 400 La Costa Avenue Encinitas, CA 92024 5 (760) 753-3153

www.AndersonsLacostaNursery.com

#### Hello to all and welcome to our August 2009 garden tips and update:

Here's a selection of what's in the store right now - For the sun...

\*Tradescantia 'Pink Chablis'. 'Spiderwort' forms a mound of grassy-looking leaves with a long display of interesting pink triangular flowers - bright-pink blooms with delicate white edges and a central tuft of magenta stamens. Plants should be trimmed back hard when blooming ends, to rejuvenate the foliage and encourage repeat bloom in late summer. Happiest in a sunny, moist site. Flowers are

♦Plumerias – from small (6" pot) to large (7 gallon pot) – and all points in between, all in bloom.

\*Grevillea 'Long John' - An upright rounded shrub to 8-10 feet tall by 5-8 feet wide with thin, long, somewhat soft, needle-like leaves. Large, dark rose-pink and orange flower clusters form on the ends of branches. Hardy to the mid 20° F. This is a beautiful large shrub. Drought tolerant

\*Jatropha integerrima (Peregrina) - This dense rounded evergreen shrub grows from 3 to 10 feet tall and to almost tree-like proportions with age in frost free climates. The leaves, green and velvety on upper surface and flecked with purple below. Deep red flowers with yellow stamens bloom on branched clusters in the summer. It performs best in full sun in frost free locations, but will grow in light shade and go semi deciduous in colder locations.

\*Adenanthos sericeus (Coastal Woolybush) - This fine textured upright shrub or small tree is from the southern coast of Western Australia, where it grows within splashing distance to the ocean. In cultivation it grows to 6-10 feet tall with wispy stems that are covered with soft gray needle like foliage that is very soft to touch. The small red flowers appear at the base of the leaves off and on throughout the year. It grows best in full sun along the coast and partial shade in warmer locations with little to moderate water once established in a well draining soil. An excellent choice for a coastal planting as it both salt and wind tolerant though not tolerant of heavy clay or wet soils. Cold hardy to about 20-25° F.

Continued on other side

The Water Conservation Garden (see other side for address)

<u>August I, I:30-2:30pm Ask The Horticulturist Tour:</u> Enjoy an informative walk through the Garden, Free

<u>August 4, 6-7pm, Family Tour</u>: Tour of the Water Conservation Garden followed by a drought tolerant planting project that you take home. Free. Please register online or by calling 619-660-0614 x10.

<u>Saturdays, 10-11am, Garden Tour:</u> Docent led tour of the Water Conservation Garden. Meet at the main gate at the Garden entrance. No reservations required.

#### San Diego Botanic Garden (see other side for address)

<u>Aug. 28,10am-noon, Composting Workshop:</u> Learn how to compost your food scraps and yard trimmings. Free. To register call (760) 436–7986 or see www.solanacenter.org.

Aug. 28, 10am-1pm, Make Your Own Succulent Container Garden: Design your own unique succulent garden. Cost: Members \$55, non-members \$65. Pre-registration required by August 25. See www.sdbgarden.org/classes.htm.

#### Walter Andersen Nursery FREE Saturday Classes:

9:00am Point Loma Nursery:

Aug. 7, Soil Amendments

Aug. 14, Indoor Plants

Aug. 21, Gardenias

Aug. 28, Bonsai

#### 9:30am Poway Nursery:

Aug. 7, Water Conservation Through Sprinkler Efficiency

Aug. 14, Termites & Other Wood-Destroying Organisms

Aug. 21, Irrigation for Edibles

Aug. 28, California Friendly Color

Details at www.walterandersen.com; addresses in ad on page 17

#### **Evergreen Nursery Seminars (see page 4)**

13650 Carmel Valley Road, San Diego/Carmel Valley

3231 Oceanside Blvd, Oceanside

12460 Highland Valley Rd, Escondido

August 7, 10AM, The Edible Garden: Learn to create, choose and maintain your own "Edible Garden". Find out about some common landscape plants that are edible and what varieties of vegetables, fruits, and herbs grow in our area. FREE; refreshments provided.

Details at evergreennursery.com/seminar-schedule-2010

#### Cedros Gardens Saturday 10am classes:

Details at www.cedrosgardens.com; address in ad on page 19.

<u>August 7, noon, Orchid Auction:</u> Palomar Orchid Society, Carlsbad Woman's Club, 3320 Monroe St., Carlsbad. www.palomarorchid.org.

August 8, 10:30am, San Diego Bonsai Club: Discussion by Jim Grimel. Room 104, Casa del Prado, Balboa Park. www.sandiegobonsaiclub.com.

<u>August 8, I-3pm, Southern California Plumeria Society</u>: Plumeria care and related products. War Memorial Building, 3325 Zoo Drive. For info call (619)461-5942 or see <a href="https://www.socalplumeriasociety.com">www.socalplumeriasociety.com</a>

# August 9, 6:00pm In the Asakawas' Backyard

Join us as we honor
Bruce & Sharon Asakawa
Horticulturists of the Year!
See pages 3, 5 and 6

August 10-14, Sustainable Landscape Professional Intensive and Certification: Learn water budgeting, storm water pollution prevention, urban watershed restoration, native habitat creation, and residential stewardship. Location: Rancho Bernardo Inn. Cost: \$1375 incl. meals, reception, training.

SEE AD ON PAGE 21.

Details: www.GreenGardensGroup.com.

August 14, 3-7pm, San Diego Rose Society Garden Tour: Sonja & Gary Bulman residence: over 250 roses. 969 West Fifth Avenue, Escondido. Dona & Bob Martin residence: about 120 roses in the ground and another 100+ in pots, plus about 30 clematis. 2609 Canyon Crest Drive, Escondido. Marianne Putnam residence: Over 400 roses and dozens of arbors, pillars and other structures. 750 Chaparral Lane Escondido. For info see sdrosesociety.org/sdrs\_calendar.htm#aug.

August 14, 4:30pm, South Bay Botanic Garden Walk: Plants of the Mediterranean and recipes. Main entrance gate near the 1800 building, Southwestern College, 900 Otay Lakes Rd., Chula Vista. Parking is free in Lot E. Fee \$1. See southbaybotanicgarden.org or call (619) 421-6700.

August 14-15, 9am-5pm, Orange County Cactus and Succulent Society 25th Annual Intercity Show & Sale: L.A. County Arboretum, 301 N. Baldwin Ave., Arcadia. See occss.org

August 24, 6-9pm, Ocean Friendly Gardens Workshop: Details on page 18. Encinitas Community Center. Info at <a href="https://www.ofg-sandiego.blogspot.com">www.ofg-sandiego.blogspot.com</a>.

August 28, 4:30pm, South Bay Botanic Garden Walk: Citrus and fruit trees. Main entrance gate near the 1800 building, Southwestern College, 900 Otay Lakes Rd., Chula Vista. Parking is free in Lot E. Fee \$1. See southbaybotanicgarden.org or call (619) 421-6700.

#### **Resources & Ongoing Events**

SAN DIEGO BOTANIC GARDEN (formerly OUAIL BOTANICAL GARDENS): Open daily 9-5 (closed Thanksgiving, Christmas, New Year's Day); 230 Quail Gardens Dr., Encinitas. Fee: \$12/adults, \$8/seniors, \$6/kids; parking \$2. Free to members and on the first Tuesday of every month. (760) 436-3036; www.SDBGarden.org.

WATER CONSERVATION GARDEN: Open 9-4 daily, free. Docent-led tours every Saturday at 10:00am. 12122 Cuyamaca College Drive West, El Cajon, (619) 660-0614 or <a href="https://www.thegarden.org">www.thegarden.org</a>

MISSION TRAILS REGIONAL PARK: Guided hikes Wed., Sat. & Sun. Visitor Center open 9-5, off Mission Gorge Rd., San Carlos, (858) 668-3275.

MASTER GARDENER HOTLINE: Gardening questions answered by trained volunteers Mon.-Fri., 9-3, (858) 694-2860, www.mastergardenerssandiego.org

SAN ELIJO LAGOON CONSERVANCY: Free 90-minute public nature walk 2<sup>nd</sup> Saturday of each month start at 9:00 am. Call (760) 436-3944 for details.

<u>DESERT WILDFLOWER HOTLINE:</u> Anza-Borrego Desert State Park: (760) 767-4684. For information, events, road conditions, etc. call (760) 767-5311 or visit <a href="http://desertusa.com/wildflo/wildupdates.html">http://desertusa.com/wildflo/wildupdates.html</a>.

WILDFLOWER HOTLINE: March to May call the Theodore Payne Foundation hotline: (818) 768-3533 for info. on blooms in So. California and elsewhere; visit <a href="http://theodorepayne.org">http://theodorepayne.org</a>

#### **BALBOA PARK:**

Offshoot Tours: Free I-hr walking tour in Balboa Park every Sat., IOam. Meet at Visitors Center; canceled if rain or less than 4 people. (619) 235-1122.

<u>Botanical Building</u> is one of the world's largest lath structures, with 1200+ plants and lavish seasonal displays. Open Friday–Wednesday, 10am to 4pm.

Botanical Library. Room 105, Casa del Prado, Mon.-Fri. and first Sat., 10am-3pm, (619) 232-5762.

Japanese Friendship Garden: Tues. to Sun., 10-4. Fees: free 3<sup>rd</sup> Tuesday; \$5/family; \$2/adult, \$1/seniors/students; (619) 232-2721, <a href="https://www.niwa.org">www.niwa.org</a>

<u>Canyoneer Walks:</u> Free guided nature walks Saturday & Sunday. (619) 232-3821 X203 or <a href="https://www.sdnhm.org">www.sdnhm.org</a>

<u>Balboa Park Ranger Tours:</u> Free guided tours of architecture/horticulture, Tuesdays & Sundays, Ipm, from Visitors Center, (619) 235-1122.

S.D. Natural History Museum: Exhibits, classes, lectures, etc. (619) 232-3821; www.sdnhm.org

S.D. Zoo: Garden day 3rd Friday of every month from 10am. Pick up schedule at entry. Info: (619) 231-1515, ext 4306; www.sandiegozoo.org.

#### **Garden TV and Radio Shows**

<u>GardenLife Radio Show (national)</u>. Saturday from 8-9am and Sunday from 8-10am. KCEO 1000AM radio, hosts Bruce and Sharon Asakawa, John Bagnasco. Call-in questions: 866-606-TALK. If your local station does not carry GardenLife, hear it streaming live on lifestyletalkradio.com. GardenLife shows are also archived at lifestyletalkradio.com

<u>Garden Compass Radio Show (local)</u>. Saturday from 9–10am. XEPE 1700AM radio, hosts Bruce and Sharon Asakawa, John Bagnasco. Call-in questions: (619) 570-1360 or (800) 660-4769.

Join us on August 9 as we honor radio hosts & local experts

Bruce & Sharon Asakawa

Horticulturists of the Year

See pages 3, 5 and 6

We're a little twixt and 'tween seasons for bedding annuals, the cool season ones like Pansies aren't too far off, and it's getting late for Petunias, so we've gone heavy on the bedding perennials. Some beautiful samples from local growers:

- ❖Coreopsis lots of shades | gallon size
- ◆Celosia deep reds and fuchsia colors in 6" pots
- ❖ Frothy white ethereal Euphorbia 'Diamond Frost'
- ❖Beautiful Ivy Geraniums
- ❖Lantana 'Desert Sunset' striking yellow and reds
- ❖Vinca In 6 packs they love the heat
- ❖Lisianthus tall and gorgeous in lavender, pink and purple
- ❖Mandevilla tough and beautiful in 4" pots.

#### Some August thoughts for your gardens:

- \*Watering and pest control are some of the main tasks this month. Remember the basics: Water in the early morning. Water the soil not the leaves. Water deeply and occasionally rather than shallow and often.
- ❖Soak containers well. If you can't keep up or they're wilting anyway move them to a shadier spot.
- If a perennial is sickly or looking otherwise awful cut it back to just a few inches. It will come back this year or next spring with healthier growth.

#### Things to do:

- ♦ Mid August is time to dig up your bearded iris and let them rest on top of the ground for 2 weeks, then replant. This forces them into dormancy.
- If you're looking for Sweet Peas blooming for the holidays, plant seeds now.
- A thick layer of organic mulch (about two inches) should be maintained on top of the soil just about year-round to cool the root zone, reduce irrigation needs, improve soil quality and reduce weeds.
- ❖This is still a good month to plant or transplant palms and cycads but keep them well watered to help them get established.
- \*Although your roses may still be blooming, the heat of this and next month will take a toll on roses especially in sun exposed gardens. A moderate summer pruning will help revive your roses and will encourage a big fall bloom. Be sure to fertilize after pruning.
- Remember, cool-season lawns (fescue/Marathon, ryegrass, bluegrass) should be mowed about a half an inch higher in the warm months than in the cool months. Continue feeding warm-season lawns into the fall months.
- Fuchsias should still be blooming although a bit less than a couple of months ago. Keep fertilizing regularly with a balanced fertilizer or one slightly higher in phosphorus to promote more flowering. Proper watering is key at this time of the year especially those in hanging baskets. Water early in the morning or in the evening and check soil moisture every day.
- \*Fruit Trees Monitor soil moisture and irrigate as needed. Flooding the soil beneath these trees or using a drip system are excellent methods. Avoid the use of sprinklers and do not regularly wet the trunk this can cause certain diseases.
- Be very cautious irrigating most of our native plants during the summer. Most of these are adapted to a winter wet summer dry moisture cycle.
- ❖ Prune summer flowering shrubs as the flowers fade.
- ❖Continue spraying for tomato hornworms with products containing Bt (Bacillus thuringiensis), a biological control that will not harm beneficial insects.
- ❖ Petunias should be cut back this month. The hot weather tends to make the plants leggy. Prune the plants to about 5 inches above ground level.